Housing prices and credit constraints in

competitive search

Housing prices and credit constraints in competitive search

Antonia Díaz^{1,*}, Belén Jerez², and Juan Pablo Rincón-Zapatero²

Abstract: Wealthier, risk-averse buyers pay more to speed up transactions in competitive

search markets. This result is established in a dynamic housing model where households save

to smooth consumption and build a down payment. "Block recursivity" is ensured by the

existence of risk-neutral housing intermediaries. In the long run, the calibrated benchmark

features higher indebtedness and house prices than a Walrasian model, especially when hous-

ing supply elasticity is low. The long-run price effects of greater credit availability are much

larger if rental and owner-occupied stocks are segmented, but even without segmentation

they can be substantial when supply elasticity is low.

2023-05-24 10:34

Keywords: competitive search, wealth effects, housing prices, credit constraints, housing supply

elasticity, rental market

Classification: D31, D83, E21, R21, R30

*Correspondence address: Correspondence e-mail: antonia.diaz@ucm.es This paper previously circulated under the title "Wealth Effects with Search Frictions in Housing Mar-

kets". We are grateful to the editor, Francesco Lippi, and three anonymous referees for their helpful comments and suggestions. We also thank participants at the REDg Workshop, the Marrakech Macro Workshop, the

Search and Matching workshop at Bristol University, the SAET Conference, and seminars at Universidad de Alicante, Universidad de Salamanca, Universidad Carlos III de Madrid, Konstanz University, University of Edinburgh, and Baruch College. A. Díaz thanks the European University Institute for its hospitality and the Fernand Braudel Senior Fellowships programme for its support while working on this project. Any errors

are our own.

1

1 Introduction

We study a competitive search equilibrium model where risk-averse buyers who seek to purchase an indivisible good sort by their wealth. Because marginal utility of wealth is decreasing, wealthier buyers pay higher prices to speed up transactions, while poorer ones choose cheaper offers with longer queues. This behaviour generates frictional price dispersion in equilibrium. Also, as is standard in these models, pricier goods take longer to sell. The sorting result is general, but we derive it in the context of the housing market. Generally, wealthier buyers buy better homes. The added insight underlying the sorting result is that, conditional on the type of home they intend to buy (e.g. for a given home size, quality, and location), buyers who are more wealthy pay higher prices to reduce trading delays. Similarly, to avoid delays, wealthier travellers choose more expensive airlines and car rentals, whereas poorer agents with similar traveling plans choose cheaper deals and typically wait longer. Wealthier customers prefer pricier, less crowded restaurants, while poorer individuals opting for similar food quality choose cheaper restaurants with delays (e.g. queues and slow service). These wealth effects are bound to be more important when demand is high, and these markets become more congested.

The housing market is arguably the most important application of our theory. A household's primary asset is usually its home (e.g. housing wealth accounts for about half of household net worth in the US). Hence, wealth effects are likely to play a role in home purchasing decisions. Several studies find variations in house prices after controlling for hedonic and spatial attributes (e.g. Lisi and Iacobini, 2013; Guren, 2018; Kotova and Zhang, 2020; Ben-Shahar and Golan, 2022). Indeed, our sorting result is consistent with studies that find that richer buyers pay higher prices (Baryla et al., 1999; Qiu and Tu, 2018), and search for

a shorter period of time (Baryla et al., 1999, 2000). There is also widespread evidence of a positive relationship between the price of real estate property and its average time on the market (e.g. Merlo and Ortalo-Magné, 2004; de Wit and van der Klaauw, 2013).

The environment is a small open economy with long-lived households who consume a nondurable good and housing services and bear uninsurable idiosyncratic earnings risk. Households have different liquid asset wealth and may own or rent. Owner-occupied housing is associated with a utility premium, but its illiquidity makes it ineffective at shielding consumption against permanent shocks. Some owners will still sell due to exogenous preference and moving shocks and will have to buy a new house or rent. Home purchases can be partially financed with non-defaultable mortgage loans, and houses serve as collateral for new loans (i.e., their owners can always remortgage). A risk-free asset can be accumulated both to build a down payment and to smooth non-housing consumption. Homes are symmetric and are bought in a decentralised market where the home search process is competitive. There, agents may choose to trade at different prices, knowing that lower prices generate longer queues. The decentralised market is then segmented into "submarkets" with different prices and thus different trading probabilities. Each period, new housing is constructed by competitive developers. We consider an economy where rental units can be converted into owner-occupied housing (e.g., as in Kaplan et al., 2020), as well as one where this is not

¹This endogenous segmentation is a typical property of competitive search models, where different agent types trade off prices against trading probabilities at different rates (e.g. Wright *et al.*, 2021). Search theory has long been used to rationalise the existence of frictional price dispersion. Piazzesi *et al.* (2020) document differential search patterns by buyers at the ZIP code level, and argue that these patterns can explain the differences in prices for similar homes across ZIP codes. Their model assumes risk-neutral searchers and thus no wealth effects.

feasible and rents are exogenous (as in Garriga and Hedlund, 2020).² Our analysis focuses on stationary equilibria.

The model is highly tractable because the agents' value and policy functions depend on the distribution of households across individual states through a single variable that summarizes the relevant information about the terms of trade in the housing market. This "block recursive" structure arises because we assume that home buyers and owners, both of whom are risk averse, do not trade directly with each other (see also Hedlund, 2016a; Karahan and Rhee, 2019; Garriga and Hedlund, 2020). Instead, owners sell their homes in a Walrasian market to risk-neutral intermediaries, who then look for buyers in the decentralised market. There is free entry into intermediation, so intermediaries make zero profits.

To illustrate how the model works and its quantitative properties, we calibrate it to match selected statistics for the U.S. economy. Our steady-state exercises show that price dispersion, market congestion, and wealth accumulation are tightly linked. Take the case of a highly liquid market, where demand is high and average buying times are long. In this scenario, buyers who do not find a trading opportunity (a likely event for poor households) accumulate more assets and, in the next period, they target more expensive homes to increase their chances of trading. As competition for these homes intensifies, wealthier buyers start to target homes that are even more expensive and borrow more. This competition, arising from sorting, propagates throughout the wealth distribution and produces frictional price dispersion. This mechanism results in greater indebtedness in the long run compared to a

 $^{^{2}}$ The estimates in Greenwald and Guren (2021) indicate substantial market segmentation and Sommer *et al.* (2013) (among others) show that rents have been relatively flat over the last few decades, so the second economy is more in line with these findings.

³This structure is slightly more involved than that in Shi (2009) and Menzio and Shi (2010), where the agents' value and policy functions depend only on the exogenous state of the economy (e.g. aggregate productivity). There, block recursivity arises from the combination of directed search and free entry of job vacancies created by risk-neutral firms under constant returns.

Walrasian version of the model (where all homes are sold instantaneously at the same price). Moreover, if rental and real estate housing stocks are not segmented and credit is limited, it also generates higher housing prices. The less elastic the supply of new housing, the more important these differences are.

We also investigate the extent to which greater credit availability affects housing prices when the sorting mechanism is at play.⁴ Under full segmentation, price effects are much larger, with and without search frictions. This intuitive result is in line with the results in Greenwald and Guren (2021), who model the real estate market as Walrasian. But, even if there is no segmentation, these effects are substantial in our search model when supply elasticity is low.

The interaction between greater credit availability and search and matching friction leads to more buyers borrowing in larger amounts, whether or not markets are segmented. Our results are consistent with papers that report evidence of mortgage debt growth across income levels during the boom, as Foote et al. (2020), or Han et al. (2021), who find evidence that changes in down payment requirements can result in substantial price effects on hot segments of the housing market (and argue that search frictions and competition among traders are key to rationalising their findings). Price dispersion in our quantitative economy is one order of magnitude smaller than that estimated, for instance, by Lisi and Iacobini (2013). This is partly due to the fact that price dispersion only reflects buyers' heterogeneous wealth effects (since sellers do not face search frictions). Nonetheless, our analysis sheds light on the

⁴Search models constitute a powerful mechanism for demand shocks to affect aggregates (e.g. Díaz and Jerez, 2013; Ngai and Tenreyro, 2014; Head *et al.*, 2014; Hedlund, 2016b; Garriga and Hedlund, 2020; Anenberg and Bayer, 2020; Ngai and Sheedy, 2020; Han *et al.*, 2021). Yet most of the literature assumes that households are risk neutral and ignores their savings decisions. The recent quantitative studies by Hedlund (2016b)), Garriga and Hedlund (2020), and Eerola and Maattanen (2018) are notable exceptions that feature related amplification mechanisms in models where real estate and rental markets are segmented.

different channels that affect price dispersion when credit conditions are eased. While there are more poor buyers at the lower end of the price distribution, wealthier buyers borrow more to acquire more expensive houses. The first effect compresses the distribution, while the second makes it more dispersed. The overall effect on price dispersion is ultimately determined by the underlying earnings risk (which determines households' saving decisions) and by the degree of market segmentation. In particular, under full segmentation, a credit relaxation reduces price dispersion. This result is in line with recent evidence reported by Kotova and Zhang (2020) and Ben-Shahar and Golan (2022).

This paper also makes an important technical contribution. We develop various tools to derive several properties of the households' value and policy functions. The tools are of independent interest, as they can be applied to general non-concave and non-differentiable dynamic models that involve both discrete and continuous choices. We do not introduce lotteries (as Menzio et al., 2013, do, for instance), but work directly within the non-concave framework. We show that the households' value functions are concave on the range of assets that corresponds to participation (non-participation) in the decentralised market, provided the optimal consumption policy of households who rent is monotone in financial wealth.⁵ These results provide a benchmark for analysing similar block-recursive search models with an endogenous asset distribution without introducing lotteries. This approach has computational advantages. In related models, equilibria are computed by discretising households' choices and using value function iteration to solve their problem (e.g. Hedlund, 2016b; Chaumont and Shi, 2022; Eeckhout and Sepahsalari, 2023). Here, we apply the Endogenous Grid Method to the Euler equations of the households' problems, so we do

⁵This is the case in all our quantitative experiments.

not need to resort to discretisation. This is particularly important to measure the effects of credit liberalisation on price dispersion, as we do not discretise the range of submarkets where households can search for a home. Additionally, this procedure yields substantial gains in accuracy and computational time.

The paper is organised as follows. Section 2 describes the environment. Section 3 describes the problems households and intermediaries solve, defines a stationary equilibrium, and presents our theoretical results. Section 4 discusses our computational method and the calibration, and Section 5 presents some key comparative statics results. Section 6 concludes. Proofs and computational details are relegated to the Appendix.

2 The model economy

In this section, we present our model economy. Consider a location populated by a continuum of infinitely-lived households. Time is discrete.

2.1 Households

2.1.1 Preferences and endowments

Households derive utility from a nondurable numeraire good and the service flow provided by a durable good which we refer to as *housing*. Their lifetime utility is $\sum_{t=0}^{\infty} E_0 \beta^t u(c_t, h_t)$, where c_t , $h_t \in \mathbf{R}_+$ are the respective amounts of the nondurable good and housing services consumed each period, and β is the discount factor. The function u is strictly increasing, strictly concave and \mathcal{C}^2 , with $u_{ch} \geq 0$ and $\lim_{h\to 0} u(c,h) = -\infty$. Households can either rent or own a (single) home in order to obtain housing services.

Each period households are endowed with an amount z of efficiency units of labor, which follows a stationary Markov process, denoted by Π_z , with finite support Z. Households supply labor inelastically. The wage per efficiency unit of labor is exogenous and denoted by w. Additionally, homeowners face i.i.d. preference shocks and can be in two individual states, $\mu \in \{0,1\}$. An owner consumes $\hbar > 0$ housing services if $\mu = 1$, in which case she is matched with her home. Otherwise, she is mismatched and obtains zero housing services. The state μ follows a Markov process with transition probabilities $P(\mu' = 1|\mu = 1) = 1 - \pi_{\mu} \in (0,1)$ and $P(\mu' = 0|\mu = 0) = 1$. In words, a matched owner becomes mismatched with probability π_{μ} each period. Also, $\mu = 0$ is an absorbing state; so mismatched households will find it profitable to sell their home and move. Households who rent a unit of size h enjoy ωh services, where $\omega \leq 1$. Thus we allow for a taste for ownership.

Additionally, households may be hit by an idiosyncratic migration shock that depends on their housing tenure status. Owners are hit by a migration shock with probability ξ_o , in which case they become unproductive in town. To leave town, they then have to sell their homes. In turn, renters migrate with probability ξ_r . We can think of these shocks as capturing the effect of migration flows, as well as the effect of the life cycle on housing demand. We assume that households who leave move to a symmetric town in an unspecified rest of the world at no cost and are replaced by new immigrants who do not own any housing. The details on these entry flows are specified in Section 3.3. The constant measure of households in the town is normalised to one.

⁶We assume that mismatched owners sell their homes before they buy a new one to simplify the model. Anenberg and Bayer (2020), Ngai and Sheedy (2020), and Moen *et al.* (2019) explicitly model the joint decision to buy and sell in environments with transferable utility.

⁷Because state $\mu=0$ is an absorbing state, in the absence of migration shocks all renters have previously owned houses, so they hold a house's liquid value. Although this is not important for our theoretical results, it does matter for the calibration of the model and its ability to match some data counterparts.

2.1.2 Savings and mortgages

Financial market arrangements are as in Díaz and Luengo-Prado (2008). Each period house-holds can save by investing in a one-period risk-free asset with price $1/R \in \mathbf{R}_+$. Their home purchases can be partially financed with a non-defaultable mortgage loan. Specifically, a household can borrow up to a fraction $1-\zeta$ of the home's liquidation value, so it must save to meet the corresponding down payment. The mortgage is a loan in perpetuity with no associated costs if there is early repayment. Houses also serve as collateral for loans: homeowners can obtain a home equity loan for up to a fraction $1-\zeta$ of the home's value (i.e., they can always remortgage). Thus mortgages in this model can be thought of as home equity lines of credit that can be renegotiated every period although they are non-defaultable contracts. Households who do not own any collateral cannot borrow (see Kaplan et al., 2020). For simplicity, we assume that there is no spread between borrowing and lending rates.

2.2 Construction

The owner-occupied housing stock consists of indivisible units of identical size, \hbar . Rental units come in a continuum of sizes: $h \in [0, \hbar]$. This assumption is introduced because renters typically live in smaller homes than owners, and also to avoid the possibility that rents exceed labor income for low-productivity households.

We proceed as Sommer and Sullivan (2018) and Kaplan *et al.* (2020) and assume that the supply of new housing units is equal to

$$I_h = D\,\overline{p}^{\varepsilon},\tag{1}$$

where \bar{p} is the price of these units, and ε is the supply price elasticity. The underlying assumption is that there are competitive developers who use labor and new land available for construction that is owned by the government. All tax and land rent revenue is used to fund government spending that does not affect agents. As we explain below, the new housing is either bundled into indivisible units of size \hbar (at no cost) or it can be sold in divisible amounts. Appendix A describes the underlying problem solved by developers.

2.3 Housing markets

We now describe the extent of search and matching frictions in the housing market and the role of intermediaries. There are indirect taxes on real estate transactions. Owners who sell pay taxes on the value of their home at the rate τ_s , whereas the buyers' tax rate is τ_b . Intermediaries do not pay taxes. Below we describe the market structure in detail.

2.3.1 The Walrasian housing market

At the start of a period, the existing housing stock depreciates and preference and labor endowment shocks are realized. Migrants come to town without housing. After new construction takes place, a Walrasian housing market opens. Mismatched owners, developers who have built new housing, and intermediaries who held housing units overnight supply their stock. The demand side is composed of new intermediaries who freely enter the town at this moment to purchase housing bundles of size \hbar , as well as matched owners and intermediaries who must purchase the depreciated part of their property. The market clearing price is denoted as \bar{p} . Intermediaries are infinitely lived with discount factor 1/R and have deep pockets, so they do not require credit to finance their purchases.

2.3.2 The frictional housing market

After the Walrasian market closes, intermediaries decide whether to supply their units in a frictional market or supply them as rental units after the frictional market closes. For simplicity, we assume that they cannot do both. Owners make no economic decisions at this stage. A competitive search market opens, where non-owners may search for a home at a negligible participation cost.⁸ Intermediaries who are not able to sell their units in this market hold them overnight as vacant homes. For simplicity, non-owners may be called buyers at this stage.

The competitive search process proceeds as in Moen (1997). Buyers and intermediaries can participate in different submarkets where they meet bilaterally and at random, and where each trader experiences at most one bilateral match. The matching probabilities in a given submarket depend on the associated buyer-seller ratio θ (or tightness). Specifically, an intermediary is matched to a buyer with probability $m_s(\theta)$, and a buyer is matched to an intermediary with probability $m_b(\theta) = m_s(\theta)/\theta$. As is standard, $m_s(\theta)$ is strictly increasing, strictly concave and C^2 , with $m_s(0) = 0$ and $\lim_{\theta \to \infty} m_s(\theta) = 1$, and $m_b(\theta)$ is strictly decreasing and C^2 , with $\lim_{\theta \to 0} m_b(\theta) = 1$ and $\lim_{\theta \to \infty} m_b(\theta) = 0$. In words, the higher the buyer-seller ratio θ , the easier it is for intermediaries to contact buyers, and the harder it is for buyers to locate a home for sale (due to congestion externalities). As θ goes to infinity (zero) the intermediary's matching probability goes to one (zero), and the buyer's matching probability goes to zero (one). The elasticity $\eta(\theta) \equiv \frac{m'_s(\theta)\theta}{m_s(\theta)} \in [0, 1]$ is assumed

⁸This rules out equilibria where some households participate in the frictional market (because doing so is costless) even though they do not plan to trade there.

⁹The underlying assumption is that the total number of bilateral trading meetings is determined by a matching function with constant returns to scale and that the Law of Large Numbers holds.

non increasing, and $\widehat{m}_s(m_b) \equiv m_s(m_b^{-1}(\cdot))$ is such that $\ln \widehat{m}_s$ is concave.¹⁰ To model market participation, we introduce a "fictitious submarket" $\theta_0 \in \mathbf{R}_-$, and extend the functions m_b and m_s to $\Theta \equiv \mathbf{R}_+ \cup \{\theta_0\}$ by setting $m_b(\theta_0) = m_s(\theta_0) = 0$. Households who choose submarket θ_0 do not participate in the frictional market.

To describe the price determination process in the competitive search market, we will follow the price-taking approach in Jerez (2014). The idea is to think of houses traded in submarkets with different tightness levels $\theta \in \mathbf{R}_+$ as different commodities, which are characterised by different degrees of trading uncertainty. The prices of these differentiated commodities are described by a continuous function $p:\Theta\to\mathbf{R}_+$, with $p(\theta_0)=0$. That is, $p(\theta)$ is the price per unit of space in a submarket with tightness $\theta\in\mathbf{R}_+$. Buyers and intermediaries choose the submarkets they enter taking $p(\theta)$ as given. The difference with the standard Walrasian equilibrium notion is that, in these submarkets, demand does not equal supply (as agents on both sides of the market face a positive rationing probability). The market clearing condition is then replaced by an aggregate consistency condition which requires that, given the agents' optimal decisions, the equilibrium buyer-seller ratio in submarket θ is indeed θ whenever this submarket attracts both buyers and intermediaries (see Section 3.3).

Our price-taking equilibrium notion is equivalent to that of directed search, where each intermediary first posts (and commits) to price offer p, and buyers then seek the most attractive offers. In making these strategic decisions, all traders form common rational beliefs about the buyer-seller ratio $\theta(p)$ associated with each offer p (i.e., the mass of buyers

¹⁰Equivalently, $-\widehat{m}'_s(m_b)/\widehat{m}_s(m_b)$ is non decreasing. This assumption guarantees that the problem solved by buyers is concave and has a unique solution (see Sections D-E in the Appendix), and can be further relaxed (see Section E.1). See also Menzio and Shi (2010) where \widehat{m}_s is assumed concave (a slightly stronger assumption).

seeking offer p over the mass of intermediaries posting p). To see the connection with our equilibrium notion, think of a submarket θ as a market segment that is associated to a particular offer p. The price functional $p(\theta)$ is the inverse of the schedule $\theta(p)$ describing the agents' beliefs in a directed search equilibrium, and our aggregate consistency condition is the equivalent of the corresponding rational expectations condition. As we shall see, in equilibrium $p(\theta)$ is decreasing, so prices are lower in more congested submarkets. This is equivalent to saying that lower price offers attract relatively more buyers under directed search. We choose the price-taking formulation because it makes the connection with the standard notion of recursive competitive equilibrium more direct and transparent.

As discussed in Section 2.1.2, buyers can borrow against the market value of their property. Specifically, they may borrow up to a fraction $1 - \zeta$ of the home's value liquidation value; i.e., their borrowing limit is $(1 - \zeta) \bar{p} \hbar$. The implicit assumption (as in Kiyotaki and Moore, 1997) is that banks lend the amount they can recover in the Walrasian market if they seized the house.

2.3.3 The rental market

Once the frictional market closes, those intermediaries who were unable to sell keep their vacant units. Intermediaries who did not participate in the frictional market supply their units in a rental market. Differently from properties for sale, rental units are divisible and non-owners can rent up to \hbar units of space. The rental market is competitive, and the (per-unit) rental price is denoted by r_h .

2.3.4 The rational for an intermediated frictional housing market

A key assumption of the model is that mismatched owners and home buyers do not trade directly. Instead, these transactions are intermediated by risk-neutral agents, who may freely enter the town. These agents purchase homes from mismatched owners and from developers in the Walrasian market and then decide whether to search for buyers or rent to non-owners. We are aware that this type of intermediation is not common in reality, owing to the significant transaction costs involved (e.g. taxes). In the real world, most real estate agents are match-makers (rather than dealers). Yet this assumption is crucial to generate a block-recursive structure (see also Hedlund, 2016a; Garriga and Hedlund, 2020). In our model, risk-averse buyers and sellers with different financial wealth participate in the real estate market each period. If they were to trade directly with each other in the search market, the model would fail to be block recursive and would become intractable.

It could be argued that the assumption that mismatched owners sell their homes in a Walrasian market makes the housing market very liquid. For instance, in Garriga and Hedlund (2020), owners who want to sell participate in a frictional market (which is intermediated by risk-neutral agents). Yet this does not necessarily imply that owner-occupied housing is more liquid in our model, for two reasons. First, in Garriga and Hedlund (2020), owners have the option of defaulting on their mortgage (and being banned from the housing market for a stochastic number of periods), in which case their home is immediately liquidated by the bank in a Walrasian market. Second, whereas in our model owning does not entail a default risk, matched owners are not allowed to sell their homes. Thus they can not change their tenure status to smooth earnings risk. That is, owning is risky in both models.

3 Stationary equilibrium

In this section, we state the problems solved by all agents, the law of motion of the distribution of households, and that of the vacancy stock held by intermediaries as a function of the agents' optimal decisions. A stationary equilibrium is then defined.

3.1 The household's problem

Let $A = [\underline{a}, \infty)$ be the set in which financial assets can take values, and denote the household's assets by $a \in A$. The set of individual states is then $X = A \times Z$. Below we describe the problems households solve when the frictional housing market first opens and when it closes.

3.1.1 Owners

After the frictional housing market closes, owners solve the following problem:

$$W_{o}(a,z) = \max_{c,a'} \left\{ u(c,\hbar) + \beta (1-\pi) E_{z} W_{o}(a',z') + \beta \pi E_{z} W_{b}(\tilde{a},z') \right\}$$
s.t.
$$c + \frac{1}{R} a' \leq w z + a - \delta \overline{p} \hbar,$$

$$\tilde{a} \equiv a' + (1-\tau_{s}) \overline{p} \hbar,$$

$$a' \geq -(1-\zeta) \overline{p} \hbar,$$

$$c \geq 0,$$

$$(2)$$

where c and \hbar are the amounts of the nondurable good and housing services consumed, and a' is the level of financial assets carried to the next period. Owners choose c and a' to maximise their expected lifetime utility subject to a standard intertemporal budget constraint and also face a borrowing limit equal to $(1 - \zeta) \bar{p} \hbar$. As mentioned above, they can remortgage their home, in which case the price of reappraisal is the home's value in

the Walrasian market. They also pay the maintenance cost $\delta \bar{p} \hbar$; i.e., they purchase the depreciated part of their bundle in the Walrasian market. Owners are hit by a migration shock with probability ξ_o , whereas with probability $(1 - \xi_o) \pi_\mu$ they become mismatched with their home but they remain in town. In both events, they will sell their home in the Walrasian market. Therefore, with probability $\pi = \xi_o + (1 - \xi_o) \pi_\mu$ they will sell their home at the start of the next period. Notice that their continuation value is the same regardless of the kind of shock that hits them. Mismatched owners will be buyers in their current town, whereas owners hit by the migration shock will be buyers elsewhere. In both cases, their continuation value is $E_z W_b(\tilde{a}, z')$, where $\tilde{a} = a' + (1 - \tau_s) \bar{p} \hbar$ is their financial wealth after the home is sold. With probability $1 - \pi$, owners stay in town and remain matched with their homes. We denote the owners' optimal decision policies by $g_o^c(a, z)$ and $g_o^a(a, z)$.

3.1.2 Renters

After the frictional market closes, those households who do not own any property acquire housing services in the rental market. *Renters* solve the following problem:

$$W_{r}(a,z) = \max_{c,h,a'} \left\{ u\left(c,\omega h\right) + \beta E_{z} W_{b}\left(a',z'\right) \right\}$$
s.t.
$$c + \frac{1}{R} a' \leq w z - r_{h} h + a,$$

$$a' \geq 0, c \geq 0, 0 \leq h \leq \hbar,$$

$$(3)$$

and $g_r^c(a, z)$, $g_r^h(a, z)$, and $g_r^a(a, z)$ denote the optimal policies. Differently from owners, renters choose their home size h and are not allowed to borrow since they do not have any collateral. While they face a migration shock, they do not change their financial status when they migrate (and recall that moving does not entail any cost).

3.1.3 Buyers

Non-owners make an extra decision compared to owners. Once the frictional market opens, they have to decide which submarket to join given the price schedule, $p(\theta)$, and the maximum loan they can obtain, $(1 - \zeta) \bar{p} \hbar$. At this moment they are called buyers and their value function is given by

$$W_{b}(a,z) = \max_{\theta \in \Theta} \left\{ m_{b}(\theta) W_{o}(a - (1 + \tau_{b}) p(\theta) \hbar, z) + (1 - m_{b}(\theta)) W_{r}(a,z) \right\}$$
s. t.
$$a + (1 - \zeta) \overline{p} \hbar \ge (1 + \tau_{b}) p(\theta) \hbar \text{ if } \theta \in \mathbf{R}_{+},$$

$$(4)$$

and $g_b^{\theta}(a,z)$ denotes their optimal decision rule. The collateralised borrowing constraint in problem (4) ensures that buyers who join submarket $\theta \in \mathbf{R}_+$ have enough assets to pay for the required down payment and the associated taxes. The maximum amount of credit a buyer gets is $(1-\zeta) \bar{p} \hbar$, as discussed in Section 2.3.2. With probability $m_b(\theta)$, these households buy a home at price $p(\theta)$ per unit of space, become owners and are left with $a-(1+\tau_b) p(\theta) \hbar$ financial assets. With complementary probability, they become renters.

3.2 Intermediaries

Intermediaries who participate in the frictional market are referred to as *realtors*, and solve the problem:

$$J_{s} = \max_{\theta \in \mathbf{R}_{+}} \left\{ m_{s} \left(\theta \right) \, p(\theta) \, \hbar + \left(1 - m_{s} \left(\theta \right) \right) \, \left(\frac{1}{R} \, J - \delta \, \overline{p} \, \hbar \right) \, \right\}. \tag{5}$$

Realtors who join submarket $\theta \in \mathbf{R}_+$ sell their bundle \hbar with probability $m_s(\theta)$ and earn revenue $p(\theta) \hbar$, in which case they leave town. With complementary probability, they do not

trade. They must then pay the maintenance costs of their property, $\delta \bar{p} \hbar$, and wait until the next period to decide whether to rent out their property or put it up for sale in the Walrasian or frictional markets. The associated continuation value is denoted by J.

The value of an intermediary who rents is

$$J_r = -\kappa + r_h \,\hbar - \delta \,\overline{p} \,\hbar + \frac{1}{R} \,J. \tag{6}$$

Recall that these rental companies hold \hbar units of housing which (differently from the units sold by realtors) are divisible. They pay the cost of posting their vacancy in the rental market, κ , as well as the maintenance of their property, $\delta \bar{p} \hbar$. In the next period, just as realtors, they will decide whether to rent out their property again or sell it in the Walrasian or frictional markets. That is, their continuation value is

$$J = \max \left\{ J_r, J_s, \overline{p}\,\hbar \right\}. \tag{7}$$

3.3 Stationary equilibrium definition

Before defining the steady state, we need to describe the law of motion of the distribution of households and the stock of vacancies held by realtors. Let \mathcal{X} denote the Borel σ -algebra on $X = A \times Z$. The distributions of owners and renters after the frictional housing market closes are described by the Borel measures ψ_o and ψ_r , respectively, where

$$\int_{X} d\psi_o + \int_{X} d\psi_r = 1. \tag{8}$$

Define the transition function $Q_o: X \times \mathcal{X} \to [0,1]$ which gives the probability that an owner in state $x \in X$ at the end of t will be in state $x' \in X' \in \mathcal{X}$ when the Walrasian market opens in t+1. Likewise, Q_r represents the corresponding transition function for renters.

It will be useful to define the measure ψ_b to describe the distribution of non-owners (buyers) when the frictional market opens:

$$\psi_b(X') = (1 - \xi_r) \int_X Q_r(x, X') d\psi_r + \pi_\mu (1 - \xi_o) \int_X Q_o(x, X') d\psi_o + \psi_i(X'), \quad (9)$$

for each $X' \in \mathcal{X}$. In (9), ψ_i is a measure on X representing the exogenous distribution of immigrants, which ensures that net migration flows are zero. The laws of motion of ψ_o and ψ_r are described in Appendix B.

Next, we need to describe the clearing market condition in the Walrasian market. To do so, we need additional notation. Let H_o be the amount of housing owned by households at the end of each period, that is,

$$H_o = \hbar \int_{Y} d\psi_o. \tag{10}$$

The market clearing condition in the rental market is

$$H_r = \int_X g_r^h(x) d\psi_r, \tag{11}$$

where H_r is the supply of rental properties. Finally, let V denote the mass of vacancies that intermediaries hold overnight. These are the units that remain unsold in the frictional market. Recall that these units cannot be rented after the market closes, and will join the pool of housing that can be traded in the Walrasian market in the next period. Hence,

 H_o+H_r+V is the total housing stock at the end of the period. At the stationary equilibrium, the market clearing condition in the Walrasian housing market can be written as

$$\delta (H_o + H_r + V) - I_h = 0, \tag{12}$$

where the left-hand side of (12) represents aggregate excess demand in this market. In words, in equilibrium, the production of housing must equal the depreciation of the stock.¹¹

To pin down the equilibrium value of V, we use the consistency condition in the competitive search market. Let $\widetilde{X} \subseteq X$ denote the set of states of buyers who participate in this market. That is, $x \in \widetilde{X}$ if and only if $g_b^{\theta}(x) \neq \theta_0$. We can construct a measure ψ_s on \widetilde{X} such that

$$\psi_s(\Xi) = \int_{\Xi} \frac{1}{g_b^{\theta}(x)} d\psi_b, \tag{13}$$

for each Ξ in the Borel σ -algebra $\widetilde{\mathcal{X}}$ defined on \widetilde{X} . Recall that the consistency condition implies that $g_b^{\theta}(x)$ is the equilibrium buyer-seller ratio in the submarket where buyers (nonowners) with state x participate.¹² Hence, there ought to be $1/g_b^{\theta}(x)$ intermediaries per buyer there. Since $d\psi_b(x)$ is the density of buyers with state x, the number of intermediaries in this submarket must then be $\frac{1}{g_b^{\theta}(x)}d\psi_b(x)$. Therefore, for the consistency condition to hold, the number of intermediaries who are randomly matched to buyers with state $x \in \Xi$ is $\psi_s(\Xi)$ for each Ξ . The total number of intermediaries who do not trade in the frictional

¹¹Supply includes new construction, the depreciated homes of mismatched owners, and stock owned by rental companies and realtors. That is, supply is given by $I_h + (1 - \delta) [\pi H_o + H_r + V]$. In turn, demand includes home maintenance by matched owners and home purchases by new intermediaries (which include the associated maintenance payments). Demand then equals $\delta (1 - \pi) H_o + H_r + \tilde{V}$, where \tilde{V} denotes the number of homes for sale in the frictional market. Since \tilde{V} equals sales in this market plus overnight vacancies, and sales equal πH_o , it follows that $\tilde{V} = V + \pi H_o$. Aggregate excess demand in the Walrasian market is then $\delta (H_o + H_r + V) - I_h$.

 $^{^{12}}$ In section 3.4.3, we show that all buyers with the same state x will participate in the same submarket in equilibrium.

market is then

$$V = \int_{\tilde{X}} \left(1 - m_s \left(g^{\theta}(x) \right) \right) d \psi_s. \tag{14}$$

We are now ready to define a stationary equilibrium.

DEFINITION 1. A recursive stationary equilibrium for this economy, given the interest factor, R, the wage w, and the distribution of the immigrants, ψ_i , is a list of value functions and optimal decision policies for the households $\left\{W_o, W_r, W_b, g_o^c, g_o^a, g_r^c, g_r^h, g_r^a, g_b^\theta\right\}$, values for intermediaries, $\left\{J, J_s, J_r\right\}$, prices $(\overline{p}, p(\cdot), r_h)$, Borel measures $\left\{\psi_o, \psi_r, \psi_b, \psi_s\right\}$, and a tuple (I_h, V, H_o, H_r) such that:

- 1. $\left\{W_o, W_r, W_n, W_b, g_o^c, g_o^a, g_r^c, g_r^h, g_r^a, g_b^\theta\right\}$ solve the households' problems shown in (2)–(4), given $(\overline{p}, p(\cdot), r_h)$.
- 2. The supply of new housing is given by (1).
- 3. By free entry, all intermediaries make zero expected profits: $J_o = J_r = J = \overline{p} \, \hbar$, where (J_o, J_r, J) solve (5)-(7).
- 4. The rental market and the Walrasian housing market clear, and the consistency condition is satisfied in the frictional search market: (10)-(14) hold.
- 5. The probability measures $\{\psi_o, \psi_r, \psi_b\}$ are stationary.

The non-standard condition in Definition 1 is the consistency condition in the frictional market. By condition 3, intermediaries are indifferent between all active submarkets $\theta \in \mathbf{R}_{+}$. Equation (13) in condition 4 says that the distribution of intermediaries across active submarkets is such that the *actual* buyer-seller ratios in these submarkets are equal to the ratios (or tightness levels) that households take as given when they choose the submarkets

they join. Finally, (12) and (14) ensure that the intermediaries' overnight vacancy stock is consistent with households' distributions.

3.4 Properties of the stationary equilibrium

Here we discuss some properties of the stationary equilibrium.

3.4.1 Block-recursivity and the frictional price schedule

We first highlight the properties of the model economy that ensure block-recursivity. Note that intermediaries are indifferent between selling and renting. Moreover, by free entry, their expected profits are zero, so their expected value in each market equals the price they pay for their dwellings in the Walrasian market:

$$J = J_r = J_s = \overline{p}\,\hbar. \tag{15}$$

Equation (6) and the zero-profit condition (15) pin down the equilibrium rental price as a function of the Walrasian price:

$$r_h = \frac{\kappa}{\hbar} + (1 - 1/R + \delta) \ \overline{p}. \tag{16}$$

Combining (5) and (15) yields:

$$p(\theta) \le \frac{(1 - 1/R + \delta)\overline{p}}{m_s(\theta)} + (1/R - \delta)\overline{p}, \text{ for all } \theta \in \mathbf{R}_+,$$
(17)

with strict equality if θ solves (5). In active submarkets, $p(\theta)$ is then given by the right-hand side of (17). In particular, $p(\theta)$ is decreasing. Intuitively, since intermediaries make zero expected profits in all active submarkets, prices are lower in submarkets where the probability of completing a sale, $m_s(\theta)$, is higher. Prices in inactive submarkets instead imply weakly lower expected profits.

There is no loss of generality in assuming that intermediaries make zero expected profits in all submarkets, whether active or not. A standard feature of general equilibrium models with a continuum of commodities is that prices in inactive markets are indeterminate. Assuming that (17) holds with equality for all $\theta \in \mathbb{R}_+$ is equivalent to selecting the highest prices that support the equilibrium allocation. This price selection rule is equivalent to the restriction typically imposed on out-of-equilibrium beliefs in directed search models, known as the market utility property (see Jerez, 2014). With this selection rule, $p(\theta)$ is pinned down by \overline{p} . Given \overline{p} , households know the price schedule $p(\theta)$. As shown in Figure 1, $p(\theta)$ is strictly convex and C^2 (since m_s is strictly concave and C^2). It is also bounded below by \overline{p} . This lower bound is the price intermediaries would charge if the probability of completing a sale was one (to break even). Since trade is subject to rationing, no intermediary would trade at a price $p \leq \overline{p}$. In sum, the free entry assumption and the fact that intermediaries are risk neutral imply that the Walrasian price \overline{p} is a sufficient statistic that pins down the frictional price schedule, ensuring block recursivity.

3.4.2 Properties of the value functions

The block-recursive structure of the model allows us to derive several properties of the households' value functions, which in turn support the characterisation and computation of

their policy functions. These derivations involve two main difficulties: (i) the problem of a buyer, shown in (4) is not concave, and (ii) the buyer's value function, W_b , cannot be assumed to be differentiable a priori. There are two sources of non-concavity in problem (4): the discrete decision of whether to participate or not, and the objective function not being jointly concave in the choice and state variables. The latter feature is due to the dependence of the matching probability on the market tightness, a variable that also affects the trade surplus in the frictional market. The product of these two terms is not concave in general, preventing the use of standard dynamic programming techniques, which assume that the objective function is jointly concave in the choice and state variables. We thus develop new analytical tools to study the properties of the value and policy functions. Appendixes C and D describe these tools, which are of independent interest, as they can be applied to general non-concave and non-differentiable dynamic models that involve both discrete and continuous choices.

In Appendix C we show that, given the price schedule in (17), the dynamic programming problems (2), (3) and (4) admit continuous solutions W_o , W_r , and W_b , which are unique in a suitable class of functions (under quite general conditions). Also, W_o , and W_r are strictly increasing and W_b is non-decreasing. Whereas these functions need not be differentiable and concave in general, in Appendix D we show that they are differentiable along the optimal paths. This is all we need to establish the sufficiency of the Euler equations. Moreover, if we restrict to the range of assets of the households who participate in the frictional market, W_o and W_r are strictly concave and W_b is concave, provided the renters' consumption policy

function $g_r^c(a, z)$ is non-decreasing on this range.¹³ This implies that the household's optimal choices are unique.

3.4.3 Sorting and participation in the competitive search market

In this section, we exploit these above results to characterise the equilibrium sorting pattern and establish the existence of a participation threshold asset level, $a_{part}(z)$, for each productivity state z. The proof of these results can be found in Appendix E.

The optimal decision rule of a buyer who participates in the frictional market is

$$g_{b}^{\theta}(a,z) \in \arg\max_{\theta \in \mathbf{R}_{+}} \left\{ W_{r}(a,z) + m_{b}(\theta) \left[W_{o}(a - (1 + \tau_{b}) p(\theta) \hbar, z) - W_{r}(a,z) \right] \right\}$$
s. t.
$$a + (1 - \zeta) \overline{p} \hbar \geq (1 + \tau_{b}) p(\theta) \hbar.$$
(18)

For buyers with state (a, z), the ex-post gains from trading at price p are

$$S(a, z, p) = W_o(a - (1 + \tau_b) p \hbar, z) - W_r(a, z).$$
(19)

Hence, $g_b^{\theta}(a, z)$ maximises the buyer's (ex-ante) expected gains, $m_b(\theta) S(a, z, p(\theta))$. These maximal expected gains are non-negative since θ_0 is a feasible choice for all buyers. Figure 1 depicts the buyers' indifference curves on the space (θ, p) as a function of their state (a, z). Buyers prefer submarkets with low prices and low congestion. In the case of a buyer with state (a, z), an indifference curve is given by $m_b(\theta) S(a, z, p) = \overline{S}_{az}$ for some fixed value $\overline{S}_{az} \geq 0$. Thus $g_b^{\theta}(a, z)$ attains the highest value of \overline{S}_{az} along the price schedule $p(\theta)$, subject to the borrowing constraint. To illustrate the role of financial wealth, Figure 1 depicts the

¹³In particular, due to the endogenous participation decision, W_b is not concave on A, but it is concave on the range of assets that correspond to participation (those $a \in A$ with $W_b(a, z) > W_r(a, z)$).

optimal choices of three buyers with identical labor productivity z and different financial assets. When the borrowing constraint does not bind, the buyer's indifference curve is tangent to the schedule $p(\theta)$. This is the case for buyers with assets a_1 or a_2 , in the figure. Since the schedule $p(\theta)$ corresponds to the realtors' zero isoprofit curve on the space (θ, p) , the indifference curve of an unconstrained buyer is tangent to this isoprofit curve. This is the standard characterisation of a competitive search equilibrium in the absence of borrowing constraints (e.g. Moen, 1997; Acemoglu and Shimer, 1999). If the constraint binds, this tangency point is not feasible. This is the case of a buyer with lower assets, a_3 . Constrained buyers join the submarket where homes are sold at the maximum price they can afford given their financial wealth, the taxes involved in the transaction, and the collateral constraint.

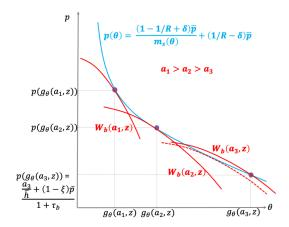


Figure 1: The choice of submarket.

Since $W_o(a, z)$ is differentiable with respect to a, so is the buyer's objective function. The first-order condition for problem (18) is

$$\frac{m_b'(\theta) S(a, z, p(\theta))}{\hbar (1 + \tau_b)} - m_b(\theta) W_o'(a - (1 + \tau_b) p(\theta) \hbar, z) p'(\theta) = \lambda(a, z) p'(\theta),$$
 (20)

where W'_o is the derivative of W_o with respect to its first argument, and $\lambda(a,z)$ is the Lagrange multiplier of the constraint. If the constraint is slack, (20) simplifies to

$$\left(\frac{1}{1+\tau_b}\right)\left(\frac{1-\eta(\theta)}{\hbar\,\theta}\right)\left(\frac{S(a,z,p(\theta))}{W_o'(a-(1+\tau_b)\,p(\theta)\,\hbar,z)}\right) = -p'(\theta),\tag{21}$$

where $\eta(\theta)$ is the elasticity of $m_s(\theta)$. Equation (21) describes the tangency between the buyer's indifference curve and the price schedule. In particular, the left-hand side of (21) represents the buyer's marginal rate of substitution of θ for p. The last term in this expression gives the buyer's ex-post gains measured in units of consumption (rather than in utils):

$$\widehat{S}(a,z,p) = \left(\frac{S(a,z,p)}{W_o'(a-(1+\tau_b)\,p\,\hbar,z)}\right),\tag{22}$$

since W'_o is the marginal utility of wealth of an owner. This term will be key for our sorting result, as it determines how the rate at which buyers trade off prices and congestion varies with their financial wealth.

Using the expression of the equilibrium price schedule in (17), the tangency condition (21) can be written as

$$\left(\frac{1}{1+\tau_b}\right)\widehat{S}(a,z,p(\theta)) = \frac{\eta(\theta)}{1-\eta(\theta)}\left(p(\theta)\,\hbar - \overline{p}\,\hbar\left(\frac{1}{R} - \delta\right)\right),\tag{23}$$

where $p(\theta) \hbar - \overline{p} \hbar (1/R - \delta)$ are the realtor's ex-post gains in submarket θ . In the absence of taxation ($\tau_b = 0$), (23) generalises the well-known Hosios (1990) condition for transferable-utility environments to our setting, where utility is imperfectly transferable. It says that a fraction $\eta(\theta)$ of the surplus is appropriated by the buyer and the rest goes to the realtor.

If the borrowing constraint binds, $g_b^{\theta}(a,z)$ satisfies

$$p\left(g_b^{\theta}(a,z)\right) = \frac{a + (1-\zeta)\,\overline{p}\,\hbar}{(1+\tau_b)\,\hbar} > \overline{p}.\tag{24}$$

Recall that equilibrium prices exceed \bar{p} . (Otherwise, realtors trading at these prices would make negative profits). Constrained buyers who become owners are left with a negative asset position, $-(1-\zeta)\bar{p}\,\hbar$. As one would expect, for a given z, the multiplier $\lambda(a,z)$ decreases with a (see Lemma 5 in Appendix E). There are then three possible cases. Either all buyers with productivity z are unconstrained, they are all constrained, or the constraint only binds for levels of assets below the threshold that depends on z, $a_{part}(z)$.

Proposition 1 provides conditions under which the buyer's optimal choice is unique, so buyers in the same state join the same submarket in equilibrium. This is always the case for constrained buyers, whose unique optimal choice is characterised by (24). In turn, the problem of an unconstrained buyer has a unique solution provided $g_r^c(a, z)$ is non decreasing in a on the range of assets that correspond to participation. This guarantees that W_o is strictly concave with respect to a on this range, which implies that there is a single tangency point between the buyer's indifference curve and the schedule $p(\theta)$.¹⁴

PROPOSITION 1. A solution for problem (18) exists. Suppose that, for each $z \in Z$, $g_r^c(a, z)$ is non decreasing in a on the range of assets for which $\theta_0 \notin g_b^{\theta}(a, z)$. Then $g_b^{\theta}(a, z)$ is single-valued on this range.

¹⁴Since $\eta(\theta)$ is non-increasing, one cannot conclude from (21) that the buyer's marginal rate of substitution increases along an indifference curve as θ rises (as shown in Figure 1). In Appendix E, we circumvent this issue by assuming that traders choose m_b rather than θ , since there is a one-to-one mapping between both variables. If $W_o(a,z)$ is strictly concave, the buyer's indifference curve has a strictly convex shape in the space (m_b,p) , just as the intermediary's zero isoprofit curve, so both curves are tangent at most one point.

We now turn to the sorting result. In the case of constrained buyers, the result follows trivially from (24). These buyers pay the maximum price they can afford, with increases with a (and does not depend on z). In other words, constrained buyers who are wealthier trade in less congested submarkets, where prices are higher.

Proposition 2. For constrained buyers, $g_b^{\theta}(a,z)$ does not depend on z, and $g_b^{\theta}(a,z) > g_b^{\theta}(a',z)$ if a < a'.

In the case of unconstrained buyers, prices depend on both a and z, and a similar sorting result holds provided wealthier buyers have steeper indifference curves than poorer buyers with identical productivity z. Under this single-crossing property, wealthier buyers are willing to accept a larger price increase in order to increase their trading probability (while remaining indifferent). As depicted in Figure 1, for a given z, buyers who are wealthier choose lower values of θ , and pay higher prices. As noted above, the buyer's marginal rate of substitution at a given (θ, p) is proportional to $\widehat{S}(a, z, p)$. Hence, the single crossing property holds when $\widehat{S}(a, z, p)$ increases with a.

PROPOSITION 3. Suppose that the condition in Proposition 1 holds and S(a,z,p) is non decreasing in a for each $p \geq \overline{p}$ and each $z \in Z$. Then $g_b^{\theta}(a,z) > g_b^{\theta}(a',z)$ if a < a'.

The result in Proposition 1 is intuitive. If W_o is strictly concave in a, wealthier owners have lower marginal utilities of wealth. Hence, as long as the buyers' ex-post gains do not decrease with financial wealth, the gains measured in units of consumption, $\hat{S}(a, z, p)$, are higher for wealthier buyers (see 22). Since these are the buyers who gain more when a transaction is completed, they care relatively more about reducing trading delays. By contrast, poorer buyers care more about paying lower prices. Note that $S(a, z, p) = W_o(a - (1 + \tau_b) p \hbar, z)$

 $W_r(a,z)$ is non decreasing in a whenever the marginal utility of wealth is not lower when agents buy (rather than rent) a home. It is direct to check, using the Envelope Theorem, that a sufficient condition for this is that the purchase of a home always implies lower consumption; i.e., $g_o^c(a-(1+\tau_b)\bar{p}\,\hbar,z) \leq g_r^c(a,z)$. This will be the case if housing prices are sufficiently high. Indeed, this sufficient condition holds in all our quantitative exercises, where S(a,z,p) always increases with a. In any case, the sorting result will still hold if S(a,z,p) decreases with a at a lower rate than $W_o'(a-(1+\tau_b)p\,\hbar,z)$, so $\widehat{S}(a,z,p)$ still increases with a.

PROPOSITION 4. Suppose that the condition in Proposition 1 holds. Also, given z, $\widehat{S}(a,z,p)$ is increasing in a for each $p \geq \overline{p}$ and each $z \in Z$. Then $g_b^{\theta}(a,z) > g_b^{\theta}(a',z)$ if a < a'.

We now turn to the participation decision. Buyers with financial assets $a \leq (\tau_b + \zeta) \bar{p} \hbar$ do not participate, since they cannot afford the down payment and associated taxes in any submarket. For wealthier agents, the expected gains from participating in a given submarket are $m_b(\theta) S(a, z, p(\theta))$. If S increases with a, so do the agents' (maximal) gains from participation, as wealthier agents can afford to trade in more expensive submarkets than poorer ones (i.e., their feasible choice sets are larger). Take agents with productivity z. As long as their gains are strictly positive if $a \in A$ is sufficiently high, there is then a threshold $a_{part}(z) \in A$ such that agents with assets $a > a_{part}(z)$ strictly prefer to participate (because the associated gains are positive), those with assets $a_{part}(z)$ are indifferent between participating or not (because the gains are zero), and the rest do not participate (because the gains are negative). Thus $W_b(a, z) > W_r(a, z)$ for all $a > a_{part}(z)$, and $W_b(a, z) = W_r(a, z)$ for $a \leq a_{part}(z)$. These participation thresholds depend on the Walrasian price, so they change with aggregate conditions.

PROPOSITION 5. Suppose that the condition in Proposition 1 holds and S(a, z, p) increases with a for each $p \geq \overline{p}$. If $W_b(a, z) > W_r(a, z)$ for some $a \in A$, there exists $a_{part}(z) \in A$ such that $g_b^{\theta}(a, z) \in \mathbf{R}_+$ if $a > a_{part}(z)$, $g_b^{\theta}(a, z) = \theta_0$ if $a < a_{part}(z)$, and $g_b^{\theta}(a_{part}(z), z) = \{\theta_0, \overline{\theta}_z\}$.

In the above statement, $\overline{\theta}_z$ denotes the optimal submarket for buyers with state $(a_{part}(z), z)$. These buyers are indifferent between participating or not. The marginal buyer type in this economy is the one who participates in the cheapest active submarket, which is also the most congested one. This type is $(a_{part}(\underline{z}), \underline{z})$ where

$$\underline{z} = \underset{z \in Z}{\arg\max} \, \overline{\theta}_z. \tag{25}$$

These buyers pay the lowest down payment possible and face the longest trading delays in the frictional market.

4 Computation of equilibrium

We now outline our strategy for computing the equilibrium. Appendix F provides specific details on the algorithm.

4.1 The household's problem

As already noted, the Walrasian price, \bar{p} , determines the price schedule in the frictional market as well as the rental housing price. Given these prices, households make three intertemporal decisions: the amount of financial assets for the next period, whether or not to

participate in the frictional market, and their preferred submarket (conditional on participating). We allow households to choose both financial assets a' and a submarket θ in \mathbf{R}_+ . In this way, we do not fix *ex-ante* the set of submarkets where agents can participate, Θ . We do this because the main action in our economy comes from agents trading off prices and trading probabilities in the frictional market. Discretising and fixing the set Θ would bias the results and produce an artificially high or low equilibrium price dispersion. Instead, we compute the policy functions using the households' Euler equations, without resorting to discretisation of Θ .

A difficulty in the computation is that the participation decision is endogenous, so households solve a non-concave problem. Thus we build on Fella (2014) in order to compute the household's optimal choice. The solution method proposed by Fella (2014) involves using the Endogenous Grid Method (EGM hereafter) to find the local maximum and a Value Function Iteration step to verify whether the point is not only a local but also a global maximum. We discuss the main computational issues below.

In order to solve the buyer's problem in (4) we need to know her gains in each submarket and the marginal utility of trading at a particular price. That is, we need to know the value functions of owners and renters. Proposition 1 ensures that the first-order conditions of problem (18) are sufficient. Consider now the problem solved by owners and renters, shown in (2) and (3). After the frictional market closes, households decide the amount of financial assets for the next period. As already noted, the buyer's value function, W_b , is not globally concave. We know, however, that W_b is concave on the range of assets that corresponds to participation ($a > a_{part}(z)$) and non-participation ($0 < a < a_{part}(z)$), respectively. We apply the EGM to each range. Solving this part of the problem requires an additional step

of Value Function Iteration, comparing the local maximum if the agent does not participate in the frictional housing market next period and if she does. The support of each range is endogenous (as the participation thresholds) and depends on \bar{p} .

4.2 Equilibrium in the Walrasian market

The fact that we do not fix the set Θ ex-ante implies that we cannot use Monte Carlo simulations to find the stationary distribution of agents. The reason is that any change in the distribution of financial assets implies a change in the distribution of active submarkets. We instead compute directly the stationary distributions.

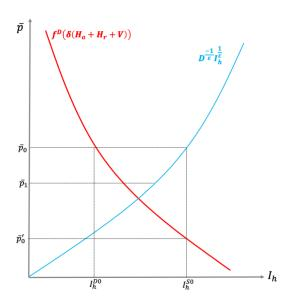


Figure 2: Demand and supply of housing.

The equilibrium price \overline{p} clears the Walrasian market. Figure 2 represents the excess demand in this market; that is, the difference between the depreciated stock and new housing. Construction, I_h , is continuous and increasing in \overline{p} . In our quantitative experiments, the

depreciated stock, δ ($H_o + H_r + V$), decreases smoothly with \overline{p} , as shown in the Figure. Intuitively, as \overline{p} rises, the frictional price schedule shifts upwards, and fewer households want to own (H_o falls). Since rents also rise, households rent smaller units (H_r also falls). Finally, realtors hold fewer vacancies overnight because demand is lower in the frictional market (V falls). We use a standard iterative tatonnement-type algorithm to find the equilibrium value of \overline{p} . As shown in the Figure, if we start by assuming that the Walrasian price is equal to \overline{p}_0 , supply exceeds demand, so the price must be adjusted downwards. In particular, the lower price at which demand meets this supply (I_h^{S0}) is \overline{p}'_0 and is below the equilibrium price. Hence, the equilibrium price lies in $[\overline{p}'_0, \overline{p}_0]$. Our next guess is a weighted average of \overline{p}'_0 and \overline{p}_0 . A similar argument applies if demand exceeds supply at the guessed prices. See Section F.4 in the Appendix.

4.3 Parameterisation

The model period is a month. Since a property's average time on the market (TOM) is always below a quarter (see below), we do not want to amplify the role of search and matching frictions by imposing a lower frequency. Some model parameters are chosen externally. The remaining parameters are chosen to minimise the distance between a selection of moments of the stationary distribution and their data counterparts.

4.3.1 Functional forms

As in Díaz and Luengo-Prado (2010), we use the additively-separable felicity function

$$u(c,h) = \frac{c^{1-\sigma}}{1-\sigma} + \phi \frac{h^{1-\sigma}}{1-\sigma}.$$
 (26)

The risk aversion parameter is set equal to $\sigma = 2$. Recall that rental units of size $h \in [0, \hbar]$ yield ωh housing services. Thus, for renters, $u(c, h) = (c^{1-\sigma})/(1-\sigma) + \phi\left((\omega h)^{1-\sigma}\right)/(1-\sigma)$.

Matching probabilities in the search market are as in Menzio and Shi (2011):

$$m_s(\theta) = \left(1 + \theta^{-\gamma}\right)^{\frac{-1}{\gamma}}, \quad m_b(\theta) = m_s(\theta)/\theta,$$
 (27)

where $\gamma > 0$. Unlike the standard urn-ball matching process, this process has an extra degree of freedom in that γ governs the elasticity of $m_b(\theta)$ with respect to θ . This parameter also determines the severity of search and matching frictions. As γ increases, frictions are reduced. Since our computation method requires a one-to-one mapping between θ and m_b , we cannot use the standard (truncated) Cobb-Douglas matching function (which implies $m_b = 1$ for θ sufficiently low). Note that (17) can be written as

$$m_s(\theta) = \frac{(1 - 1/R + \delta)\,\overline{p}}{p(\theta) - (1/R - \delta)\,\overline{p}} \tag{28}$$

for active submarkets. This expression shows that the probability of selling a home in submarket θ is a function of the ratio $p(\theta)/\bar{p}$. This relation is independent of the matching process we use, but the functional form of the matching process does affect the tightness level and the probability of buying. This insight will be very useful in the computation of the equilibrium (see Section F.1).

4.3.2 Externally chosen parameters

As in Díaz and Luengo-Prado (2010), we set the annualised real interest rate at 3%. We set $\tau_s = 6\%$ and $\tau_b = 2.5\%$, following Díaz and Luengo-Prado (2008). The depreciation rate

of housing is 1.50% in annual terms, as in Sommer and Sullivan (2018). We follow Kaplan et al. (2020) and set the price elasticity of new housing supply, ε , equal to 1.5, which is the median value across MSAs estimated by Saiz (2010).

The process for labor productivity is chosen in two steps. First, we calibrate an AR(1) process:

$$\ln \hat{z}_t = \rho \ln \hat{z}_{t-1} + \epsilon_t, \tag{29}$$

so its annualised version has the properties of the permanent component of labor earnings estimated by Storesletten et al. (2004). Hence, $\rho=0.952^{1/12}=0.9959$ and $\sigma_{\epsilon}=0.17/\left(\sqrt{\sum_{i=1}^{12}\rho^{2}}\right)=0.0502$. The Rouwenhorst method is then used to discretise $\ln z_t$ into a 3-state Markov chain, $\Pi_{\widehat{z}}$. Next, we add a transitory state which can be thought of as an unemployment state. This state plays a similar role to the catastrophic state of Díaz and Luengo-Prado (2008), who show that agents prefer renting to owing when they face more transitory risk. We proceed as Broer et al. (2021) and assume that, when hit by this shock, the agent's productivity drops to 40% of their lowest previously calibrated productivity state. This implies that z takes values in the set $Z=\{0.88,1.00,2.19,4.81\}$. The probability of the transitory state is always $\varphi=5\%$, which is roughly the average unemployment rate in the US. The probability of exiting unemployment to any other state is equal to the associated stationary probability implied by (29). The Markov process on Z is shown in Table 1.

The probability of becoming mismatched is set so that owners move every 9 years on average, as the National Association of Realtors (NAR) reports. Similarly to Head *et al.* (2014), we have assumed that households move across locations and target the annual frequency of owners and renters moving across counties in the US, which is about 3.2 and 12 percent, respectively, according to the Census Bureau. These three targets combined are

Table 1: The earnings process

\overline{z}					
0.8773	1.0000	2.1933	4.8107		
$\overline{\Pi_z}$					
0.0500	0.2375	0.4750	0.2375		
0.0500	0.9461	0.0039	0.0000		
0.0500	0.0019	0.9461	0.0019		
0.0500	0.0000	0.0039	0.9461		
Stationary distribution					
0.0500	0.2376	0.4748	0.2376		

used to calibrate the probabilities of the mismatch and migration shocks, π_{μ} , ξ_{o} , and ξ_{r} . The value of the wage per efficient unit of labor is set equal to w=1000. Also, we set $\hbar=w\,mean(z)$.

The rental price r_h and the Walrasian housing price \bar{p} are linked by the non-arbitrage condition (16). We calibrate κ so that the price-to-rent ratio (in annual terms), measured as \bar{p}/r_h , is 12.5, as in Sommer and Sullivan (2018). This gives a value of κ equal to 20% of the monthly wage w.

We have assumed that immigrants own no residential assets. Since we do not have a sensible way to calibrate the distribution of their financial assets, we assume that they all enter the location with zero assets.

4.3.3 Parameters jointly calibrated

The rest of the parameters, β , ϕ , ω , γ , ζ , and D, are chosen jointly to minimise the distance between a number of selected equilibrium moments and their data counterparts. The data moments are chosen from the Survey of Consumer Finances, Board of Governors of the Federal Reserve System (2019). We have taken various waves from the SCF, from 1989 to

2007, and have selected the sample of households with positive earnings. We proceed as Budria et al. (2002) to compute household earnings. For each wave, we compute the same statistics and we take the mean across waves. In this paper, we refer to the homeownership rate as the fraction of households who own their home. In the data, we take it to be the fraction of households who own residential real estate, which is 69.15%. The average median wealth-to-earnings ratio for renters is 0.23. Matching housing wealth ratios requires that we take a stand regarding the value of housing. In the SCF, households are asked about the market value of their property. The counterpart of that value in our economy is the home's liquidation value, \bar{p} . This is why we value housing at price \bar{p} when we measure housing wealth. The median housing-wealth-to-earnings ratio for homeowners is 2.57. To have a sense of the size of mortgage debt, we calculate the median ratio for homeowners whose financial wealth (financial network minus real estate debt) is negative and call it the median loan-to-value ratio. The average of this ratio across waves is -0.43. Finally, we follow Kaplan et al. (2020) and target an average house size ratio of 1.5 between owners and renters. Table 2 summarises the calibration of our benchmark economy. Interestingly, the calibrated down payment is 26%, which is very close to the number used by Favilukis et al. (2017), 25%, and slightly higher than that in Sommer and Sullivan (2018).

4.3.4 Alternative economies

We also consider alternative search economies that differ in the specification of the production of housing and the rental market, as shown in Table 3. All economies are calibrated so that they lead to the same steady state whenever the down payment is $\zeta = 0.26$.

Table 2: Calibration of the benchmark economy

Param.	Observation	Value
	Financial parameters	
\overline{w}	Monthly wage	1000.0000
$R^{\star}-1$	Díaz and Luengo-Prado (2010)	0.0300
$ au_b$	Díaz and Luengo-Prado (2008)	0.0250
$ au_s$	Díaz and Luengo-Prado (2008)	0.0600
ζ	Median LTV ratio = 43%	0.2600
	Technological parameters	
κ	Price-to-rent ratio = 12.5	199.3954
ε	Kaplan et al. (2020)	1.5000
D	Median H/E for owners = 2.57	0.0196
γ	Median TTB (NAR) 11 weeks	0.6500
δ^{\star}	Sommer and Sullivan (2018)	0.0150
	Mobility and productivity parameters	
$\overline{\pi_{\mu}}$	NAR: Median tenure of 9 years	0.0068
ξ_o	Annual mobility of owners $= 3.2\%$	0.0025
ξ_r	Annual mobility of renters = 12%	0.0100
$ ho^{\star}$	Storesletten et al. (2004)	0.9520
$\sigma_{\epsilon}^{\star}$	Storesletten et al. (2004)	0.1700
φ	Average US unemployment rate	0.0500
	Preference parameters	
$\overline{\sigma}$	Risk aversion parameter	2.0000
β^{\star}	Median A/E for renters = 0.2257	0.8900
\hbar	Owner occupied housing services	w mean(z)
ϕ	Homeownership rate = 69.15%	0.1700
ω	Relative house size 1.5	0.8300

Notes: The model period is a month. *Annualised values.

The low elasticity economy is one where the new housing supply elasticity, ε , is 0.6, the lowest value estimated by Saiz (2010) for US MSAs areas.¹⁵ The TFP parameter, D, of the housing production function is recalibrated so that this economy generates the same equilibrium as our benchmark economy when $\zeta = 0.26$. Additionally, we consider a very low elasticity economy where we further reduce ε to 0.1. This is consistent with the estimates in Baum-Snow and Han (2019) for US urban neighbourhoods.

 $[\]overline{^{15} \text{Specifically, it corresponds to Miami, FL.}}$

In addition, to assess the importance of the absence of segmentation of rental and owner-occupied housing stocks in the model, we consider also the opposite extreme case with full market segmentation. Specifically, we assume that rental and owner-occupied units are different objects and that rents are exogenous (so they are unaffected by changes in housing demand). We fix the rental price equal to its calibrated value in the benchmark economy and assume that rental units are elastically supplied at this price (and, for simplicity, do not depreciate). We then recalibrate the TFP parameter, D, so that housing production only replaces depreciated owner-occupied housing and vacancies: $I_h = \delta(H_o + V)$. This is done for the three supply elasticities considered above.

Table 3: Calibration of alternative economies

Param.	Observation	Value
	Low elasticity economy	
$\overline{\varepsilon}$	Saiz (2010)	0.6000
D	Median H/E for owners = 2.57	0.3868
	Very low elasticity economy	
$\overline{\varepsilon}$	Baum-Snow & Han (2019)	0.1000
D	Median H/E for owners = 2.57	2.0258
	Exogenous rental market and $\varepsilon = 1.5$	
\overline{D}	Median H/E for owners = 2.57	0.0151
	Exogenous rental market and $\varepsilon = 0.6$	
\overline{D}	Median H/E for owners = 2.57	0.2984
	Exogenous rental market and $\varepsilon = 0.1$	
\overline{D}	Median H/E for owners = 2.57	1.5628

Notes: The model period is a month. *Annualised values.

5 Quantitative results

In this section, we present the results of our quantitative experiments. We first describe our benchmark economy, and then explore the effects of relaxing credit conditions in the alternative economies we consider.

5.1 The benchmark economy

Table 4 shows selected statistics of our benchmark economy. Let us focus on the untargeted moments (pointed with *). The share of owners who hold debt in equilibrium is 68.15%, whereas the number reported in Sommer and Sullivan (2018) is 65%. In the SCF, though, the mean of working-age households with negative financial assets across the 1989-2007 waves is 42%. Median rental expenditures are 19.37% in the steady state, whereas in the data they are about 25%, according to Sommer and Sullivan (2018). We have calibrated the matching function parameter to match the median time to buy and let the model determine average time on the market (TOM). The National Association of Realtors reports a TOM between 4 and 17 weeks. Average TOM is 9.89 weeks in the steady state, which is about the mean estimate of the National Association of Realtors. A remark is in order. In reality, TOM refers to the average time between the listing and sale of a property. Thus, although households sell their property without delays in the Walrasian market, we think that the appropriate model counterpart of this statistic is the average time it takes an intermediary to sell the property in the frictional market.

In our economy, there are vacancies overnight; these are the units that could not be sold in the frictional and are not occupied. According to the American Housing Survey, the ratio of the stock of year-round vacant units for sale to the total stock of owner-occupied

Table 4: The benchmark steady state

Target	Data	Bench.	Liquid ¹	Liquid ²	Liquid ³
$\overline{p}\hbar/(12w)$	-	5.64	5.39	5.11	4.12
Home. rate	69.15	69.17	54.77	55.60	61.97
Median H/E owners	2.57	2.57	2.46	2.33	1.88
Median LTV ratio (%)	43.00	46.74	36.03	36.48	38.01
\star (%) of indebted owners	65.00	68.15	27.62	26.68	25.59
Mean \hbar/g_r^h	1.50	1.48	1.49	1.48	1.44
Median A/E renters	0.23	0.22	0.20	0.19	0.16
Price-to-Rent ratio	12.50	12.50	12.25	11.95	10.75
Median TTB	[10-12]	11.30	-	-	_
*Mean TOM	[4-17]	9.88	-	-	-
For sale rate	-	2.27	-	-	-
*Vacancy rate	1.59	1.35	0.00	0.00	0.00
$\star \sigma_p/\mu_p$ (%)	2.25	0.14	0.00	0.00	0.00
Participation rate	-	7.68	1.40	1.44	1.85
A/E buyers [†]	-	0.86	0.33	0.32	0.26
$A/E \text{ med./mean}^{\dagger\dagger}$	-	0.63	0.97	0.96	0.82

Notes: σ_p is the standard deviation of the log prices and σ_p/μ_p is the coefficient of variation. The participation rate refers to the fraction of non-owners who participate in the frictional housing market. TTB stands for time to buy. Liquid¹: Economy without search and matching frictions and $\varepsilon = 1.5$. Liquid²: Economy without search and matching frictions and $\varepsilon = 0.6$. Liquid³: Economy without search and matching frictions and $\varepsilon = 0.1$. † median A/E for buyers who participate in the frictional market. †† Median to mean ratio of wealth to earnings ratio for potential participating buyers. *: Non-targeted moments.

units (plus those vacant units) is 1.59% every quarter for the period 1965:1-2010:4. We take this as the data counterpart of our overnight vacancy rate, computed as vacant units, V, over $V + H_o$, where H_o is the stock of owner-occupied housing. The implied rate in our benchmark model is 1.35%, which is pretty close to the data. In our economy, there is a difference between the stock of houses for sale in the frictional market and the stock that remains unsold overnight (and will be up for sale again in the next period). We also report the rate of vacancies for sale when the frictional market opens, which is 2.27%. The greater the difference between these two rates, the more liquid the frictional market is.

Our model generates frictional housing price dispersion, as illustrated in Figure 3. Panel 3(a) plots the price policy function, $g^{\theta}(a,z)$. In line with our theoretical results, given the productivity state z, there is sorting by financial wealth, meaning that buyers with higher wealth trade in less congested submarkets. As shown in panel 3(b), both the probability of buying and the price buyers pay rise with wealth. However, there is no sorting by labor earnings in general. In particular, buyers in state 1 trade in less congested submarkets and pay higher prices than buyers in state 2 who have identical financial wealth. The reason is that state 1 is a transitory state with a much lower persistence than state 2. In fact, agents in state 1 are more likely to enter states 3 and 4 than agents in state 2. Our results suggest that there can be sorting by earnings only if earnings shocks are sufficiently persistent. This non-monotonicity is also reflected in the participation thresholds, $a_{part}(z)$, shown in Figure 3.

Price dispersion, measured as the coefficient of variation of the price distribution in the search market, is small in the steady state, 0.14%. For instance, Lisi and Iacobini (2013) estimate the coefficient of variation of house prices to be about 2% in the data. Kotova and Zhang (2020) find a much larger dispersion, about 15%, for a selection of US counties. There are three factors compressing the distribution of prices in the model. First, owning is risky as owners cannot sell at will; recall that we are allowing to sell, on average, every 9 years. Since earnings risk operates at a shorter frequency, agents do not want to be caught with too much debt. This discourages households with high financial wealth from searching in submarkets with higher prices (compressing the upper tail of the frictional price distribution). Secondly, the parameter γ of the matching process affects price dispersion because it governs the trade-off between prices and congestion. This parameter is chosen to match the observed

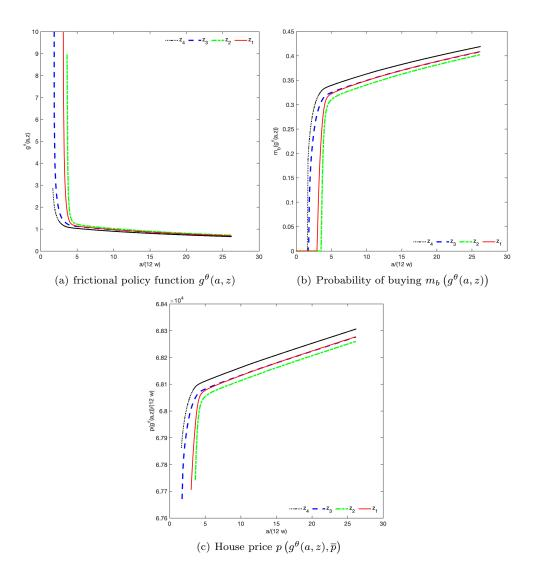


Figure 3: Policy functions

median time to buy. The calibrated value makes the probability of buying "highly concave" in the price, which tends to reduce price dispersion. Thirdly, it is important to note that, in our model economy, price dispersion only reflects the buyers' heterogeneous wealth effects (across the wealth distribution), since sellers in the frictional market are risk neutral.

5.2 The role of search and matching frictions

Search and matching frictions act as bottlenecks: home buyers would like to trade instantaneously, but they cannot. Prices in the frictional market then reflect both how buyers value housing services, as well as how they value the speed of the transaction. In other words, prices reflect how agents value housing services as well as market liquidity. To understand how these bottlenecks affect the economy, we conduct the following thought experiment. We consider an alternative economy without search and matching frictions. In this economy, buyers trade directly with mismatched owners and developers in the Walrasian market. In equilibrium, all buyers trade at price \bar{p} with probability one. Since there are no search and matching frictions, intermediaries are not needed and the frictional market shuts down. That is, the housing market is liquid. Households can either buy an indivisible home that yields services \hbar or rent out housing services $h \leq \hbar$ that yield ωh . The buyer's value function is then

$$W_{b}(a,z) = \max_{m_{b} \in \{0,1\}} \left\{ m_{b} W_{o} (a - (1 + \tau_{b}) \overline{p} \hbar, z) + (1 - m_{b}) W_{r} (a,z) \right\}$$
s. t. $a \geq (\zeta + \tau_{b}) \overline{p} \hbar$. (30)

To isolate the effect of eliminating search and matching frictions, we keep calibration of the economy with search and matching frictions. The main moments of these liquid market counterparts are shown in columns 4 to 6 of Table 4 for each of the supply elasticities we consider. Column 3 (Liquid¹) describes the equilibrium that results when these frictions are eliminated in our benchmark economy, where the price elasticity of new housing supply is 1.5. The other two columns (Liquid² and Liquid³) present the corresponding effect in the low and very low elasticity economies.

Let us focus on column 4 of Table 4, which shows the frictionless counterpart of our benchmark economy. The Walrasian price is now 4.35% lower. This is so because housing demand is lower than in our benchmark economy. First, fewer agents now turn to owning, 54.77% compared to 69.17% in our benchmark economy. This may seem surprising, but it is explained by the fact that search and matching frictions partially convexify the binary tenure decision in problem (30). This makes the real estate market relatively more attractive in the benchmark economy for our risk-averse households. Furthermore, in the liquid economy, there are no intermediaries who demand owner-occupied housing. As a result of the drop in total housing demand, there is less construction every period, and the Walrasian price is lower. The existence of search and matching frictions is also important to understand the share of indebted owners and the magnitude of their debt. In the liquid economy, 27.62% of owners hold debt, as opposed to 68.15% in the benchmark economy and 65% in the data. The median debt is also lower. Recall that our economy has been calibrated to match the median LTV ratio, but the ratio of indebted owners is determined by the model. This ratio is tightly linked to the existence of equilibrium price dispersion. Since home buyers not only compete to obtain housing services but also to speed up transactions, they borrow to afford a higher price. The existence of search and matching frictions also affects the distribution of financial assets. While there are more renters in the liquid economy, their median wealthto-earnings ratio is smaller (0.20 versus 0.22 in the benchmark economy). This is due to the fact that non-owners can buy as soon they can afford the down payment. The fact that the market is liquid (i.e., there is no congestion) has two implications. First, every period there are fewer buyers around. This is shown by the statistic called "participation rate", which is the fraction of non-owners who participate in the market. This statistic is 7.68%

in the benchmark economy and falls to 1.40% in its counterpart without frictions. Second, the distribution of wealth of active buyers changes. We see this in the last two statistics of Table 4. The second to last row shows the median wealth-to-earnings ratio for non-owners who participate. The median is significantly lower in the liquid economy. However, the median-to-mean ratio is significantly higher. This is so because agents do not face trading delays.

Naturally, the lower the housing supply elasticity, the larger the reduction in the Walrasian price generated by the elimination of search and matching frictions. This price is 9.36% lower in the *low elasticity* economy and 26.87% lower in the *very low elasticity* economy, compared to the benchmark economy. It is interesting to note, however, that homeownership rates bounce back up as owner-occupied housing becomes cheaper. In summary, search and matching frictions increase the overall demand for housing, and imply that more households borrow, and this translates into higher housing prices. Notice that this is so even though the model period is a month and homeowners move once every 9 years on average. That is, we are imposing relatively mild search and matching frictions, which in turn are consistent with monthly average TOM and buying times.

5.3 The long-run effect of credit expansions

Here we conduct a series of experiments in which we lower the down payment from 26% to 5%. This is similar to the exercise in Favilukis *et al.* (2017) and is performed in our benchmark economy and in the alternative economies we consider.

5.3.1 A credit expansion with elastic supply

The effect of a credit expansion in our benchmark economy is described in column 3 of Table 5. The enormous credit expansion makes owning less risky, as households can borrow more to smooth earnings risk. A word of caution is needed here. As discussed in Kaplan et al. (2020), the way in which mortgages are modelled matters for a credit expansion to impact prices significantly. We have assumed that a reduction in the down payment allows both new and existing owners to increase their borrowing. In reality, this reduction affects mainly new mortgages, unless many owners refinance. We believe that this distinction is important when studying the transitional dynamics of housing prices, but it matters less when studying long-run effects. Also, Foote et al. (2020) document that a large part of the growth in mortgage debt during the housing boom can be attributed to income-rich households who were refinancing their mortgages.

In the benchmark economy, the supply of new housing is quite elastic, and construction increases by 5.87% as demand rises in the face of the credit expansion. This implies a mild increase of 3.88% in the Walrasian price. The reason is that rental companies are supplying their units in the Walrasian market to meet the higher demand for owner-occupied housing. These units are repackaged at no cost, and supplied as vacant homes in the frictional market. As a result, there is a stark 24.39% increase in units for sale relative to the benchmark. This swift conversion of rental units into owner-occupied housing explains why the homeowner-ship rate increases sharply from 69.17 to 88.29%, while the increase in the Walrasian price is moderate. These aggregate effects imply some interesting distributional changes. The median loan-to-value ratio rises by around 40% (from 46.74 to 66.15%), and the fraction of

indebted owners increases from 68.15 to 80.24%. The credit expansion increases not only because there are new home borrowers, but because everyone borrows more.

Table 5: Credit expansion when markets are not segmented

Target	Bench.	$\varepsilon = 1.5$	$\varepsilon = 0.6$	$\varepsilon = 0.1$
$\overline{\Delta \overline{p} (\%)}$	-	3.88	9.19	23.74
Homeownership rate	69.17	88.29	87.60	80.69
Med. H/E owners	2.57	2.67	2.81	3.18
Med. LTV ratio (%)	46.74	66.15	66.19	64.44
(%) of indebted owners	68.15	80.24	81.56	84.59
Mean \hbar/g_r^h	1.48	1.71	1.73	1.71
Med. A/E renters	0.22	0.10	0.11	0.15
Price-to-Rent ratio	12.50	12.71	12.98	13.66
Med. TTB	11.30	11.50	11.85	15.48
*Mean TOM	9.88	9.52	9.12	8.65
For sale rate	2.27	2.22	2.15	2.03
*Vacancy rate	1.35	1.29	1.21	1.09
Δ for sale units (%)	-	24.39	19.53	4.01
ΔI_h (%)	-	5.87	5.42	2.15
$\sigma_p/\mu_p~(\%)$	0.14	0.15	0.16	0.16
$\Delta \sigma_p$ (%)	-	13.56	29.37	39.49
Participation rate	7.68	27.04	29.22	19.84
A/E buyers [†]	0.86	0.34	0.34	0.44
$A/E \text{ med./mean}^{\dagger\dagger}$	0.63	0.35	0.38	0.47

Notes: In all cases $\zeta=5\%$. $\Delta\,\overline{p}$ refers to the increase in the Walrasian price as a percentage of its value in the benchmark economy. $\Delta\,\sigma_p$ is the increase in the standard deviation with respect to its value in the benchmark economy. The participation rate refers to the fraction of non-owners who participate in the frictional housing market. TTB stands for time to buy. †: median A/E for buyers who participate in the frictional market. ††: Median to mean ratio of wealth to earnings ratio for potential participating buyers.

Since there are more owners, renters concentrate among the poor, which is why their median wealth-to-earnings ratio falls from 0.22 to 0.10. The coefficient of variation of prices in the frictional market rises very mildly from 0.14 to 0.15, relative to the benchmark economy. However, the standard deviation increases by 13.56%. This mild change in price dispersion is due to various countervailing forces. On the one hand, there are more poor buyers at the lower end of the price distribution (with a higher mass of agents concentrated there),

which compresses the distribution. This is why the buyers' median wealth-to-earnings ratio drops from 0.86 to 0.34%, and so does the ratio of this median to the mean. On the other hand, wealthier buyers borrow more in order to target pricier homes and speed up their transactions, which makes the distribution more dispersed. As a result of these two opposing effects, the standard deviation rises, but as a percentage of the mean price, it only rises slightly. Note that the participation rate in the frictional market rises sharply from 7.68 to 27.04%. That is the fraction of buyers who actively search rises by almost a factor of 3. Overall, the increase in both demand and supply in this market translates into a slight rise in median time to buy and a small reduction in average TOM and overnight vacancies.

In summary, a credit expansion in our benchmark economy makes homeownership more attractive, as it gives insurance against earnings risk through borrowing. This rises the demand for owner-occupied housing and induces rental companies to sell their properties to intermediaries, who also demand new construction to satisfy demand. As construction rises, so do vacancies for sale. In spite of this, the overnight vacancy rate falls due to the sharp increase in ownership.

5.3.2 The interaction of search and matching frictions and new housing supply elasticity

We now investigate the importance of the new housing supply elasticity in determining the magnitude of the amplification effects arising from competitive search. To this aim, we quantify the effect of a credit expansion in the *low elasticity* and the *very low elasticity* economies in columns 6 to 8 of Table 5. The qualitative effect is the same—search and matching frictions imply greater increases in the Walrasian price—but the magnitude is

larger when the supply elasticity is lower. In the low elasticity and very low elasticity economies, search and matching frictions add 1.27 and 2.11 percentage points to the price with respect to their Walrasian counterparts, respectively. Likewise, the higher borrowing induced by these frictions is a robust feature of the model, the effect being larger when the supply elasticity is lower. Notice also that, in these economies, the standard deviation of prices in the frictional market rises by 29.37 and 39.45%, respectively, relative to the benchmark. As already noted, there are two forces affecting price dispersion: more poor households search in cheaper submarkets, while wealthier households borrow more to enter more expensive submarkets and speed up their transactions. Both forces almost compensate, and the coefficient of variation rises to 0.16 and 0.17%, respectively.

5.3.3 The role of market segmentation

In our benchmark economy, rental units can be converted into owner-occupied housing (and vice versa) at no cost within one month. This amounts to assuming that the tenure supply curve, as Greenwald and Guren (2021) also argue, has a flat segment (where it is infinitely elastic). Given that this is a rather extreme assumption, we also explore the opposite scenario: an economy where rental units are different objects and rents are exogenous (so they are unaffected by changes in housing demand). We fix the rental price equal to its calibrated value in the benchmark economy and conduct the same exercises as in Section 5.3.2 in order to explore the interaction of search frictions and credit constraints in this scenario. The results are shown in Table 6.

Consider first the implications of market segmentation in our benchmark economy, where the elasticity of new housing supply is 1.5 (columns 3 and 4). As one would expect, the

Table 6: Credit expansion when markets are segmented

Target	Bench.	$\varepsilon = 1.5$	$\varepsilon = 0.6$	$\varepsilon = 0.1$
$\Delta \overline{p} (\%)$	-	14.83	24.69	32.27
Homeownership rate	69.17	85.28	79.18	71.37
Med. H/E owners	2.57	2.95	3.23	3.53
Med. LTV ratio (%)	46.74	65.89	63.96	61.83
(%) of indebted owners	68.15	83.10	84.99	86.76
Mean \hbar/g_r^h	1.48	1.73	1.70	1.70
Med. A/E renters	0.22	0.13	0.16	0.19
Price-to-Rent ratio	12.50	13.26	13.74	14.21
Med. TTB	11.30	15.32	15.79	15.61
* Mean TOM	9.88	8.87	8.53	8.37
For sale rate	2.27	2.03	2.01	1.94
*Vacancy rate	1.35	1.17	1.09	1.03
Δ for sale units (%)	-	15.11	2.89	-10.97
ΔI_h	-	23.05	14.16	2.23
σ_p/μ_p (%)	0.14	0.16	0.16	0.14
$\Delta \sigma_p$ (%)	-	35.15	45.76	37.39
Participation rate	7.68	25.89	20.85	12.66
A/E buyers [†]	0.86	0.37	0.44	0.57
$A/E \text{ med./mean}^{\dagger\dagger}$	0.63	0.42	0.49	0.58

Notes: In all cases $\zeta=5\%$. $\Delta\,\overline{p}$ refers to the increase in the Walrasian price as a percentage of its value in the benchmark economy. $\Delta\,\sigma_p$ is the increase in the standard deviation with respect to its value in the benchmark economy. The participation rate refers to the fraction of non-owners who participate in the frictional housing market. TTB stands for time to buy. †: median A/E for buyers who participate in the frictional market. ††: Median to mean ratio of wealth to earnings ratio for potential participating buyers.

increase in the Walrasian price is much larger when the rental and real estate markets are segmented. In fact, it is more than three times larger, 14.83% (versus 3.88% in the case of no segmentation). Since there is no possibility of converting rental units into owner-occupied ones, the increase in demand has to be met with construction, which rises by 23.05% (as opposed to 5.87% in the benchmark). The standard deviation of prices in the search market rises by 35.15%, relative to the benchmark economy, so it is more strongly influenced by wealthier households bidding for higher prices than by the presence of many

new poorer buyers in the search market. However, since prices are also rising more sharply, the coefficient of variation only increases from 0.14 to 0.16.

The effect of a credit expansion on the level of prices is stronger in alternative economies with lower elasticity of housing supply. This is shown in columns 4 and 5 of Table 6. As we can see, when the elasticity is very low, $\varepsilon = 0.1$, the price effect is much larger (32.27%), while there is a small increase in the homeownership rate (which rises to 71.37%). Additionally, it is important to note that the negligible effect on price dispersion, as measured by coefficient variation of prices, hides a non-monotone behaviour of the standard deviation of prices, which rises in 35.15% in the benchmark, 45.76% for $\varepsilon = 0.6$ and 37.39% for a very low supply elasticity. Since price increases are much stronger now, this in turn implies that the coefficient of variation does not rise in this case. In fact, it goes back 0.14%.

This latter result is in line with the evidence reported by Kotova and Zhang (2020), who estimate that price dispersion in the US, measured by the log standard deviation of prices, fell as prices rose during the housing boom that preceded the Great Recession. Moreover, they estimate that TOM and price dispersion typically move in the same direction. The strong positive correlation of price dispersion and Time on the Market is also supported by evidence found by Ben-Shahar and Golan (2022) using data for Israel. Taking into account the results in Greenwald and Guren (2021), which provide evidence of substantial market segmentation, this evidence is consistent with our sorting mechanism under market segmentation, provided the housing supply elasticity is low.

6 Final comments

This paper investigates how the interaction between search and matching frictions and risk aversion affects the long-run level and dispersion of house prices when the search process is competitive. We also study how this interaction shapes the response of housing prices to a relaxation of credit constraints. We do so in an economy populated by households who live forever and face idiosyncratic uninsurable earnings risk. There is also a meaningful tenure choice: owner-occupied housing is associated with a utility premium, but its illiquidity makes it ineffective at shielding consumption against permanent shocks.

We show theoretically that, when search is competitive, wealthier households are willing to pay a higher price to speed up transactions. Hence, the equilibrium features frictional price dispersion. Our quantitative experiments show that search and matching frictions have a double positive effect on housing demand in the model. First, they act as bottlenecks, so buyers are willing to pay more to speed up transactions. Second, they tend to convexify the tenure choice, making homeownership more attractive for risk-averse agents. In the long run, this double effect results in higher house prices and debt levels than in an economy without these frictions. These differences are more pronounced when the elasticity of the new housing supply is low.

We also uncover some interesting interactions between search and matching frictions and market segmentation. As pointed out by Kaplan *et al.* (2020) or Greenwald and Guren (2021), among others, segmentation between rental and owner-occupied housing amplifies the effect of a credit relaxation. This is due to the fact that more construction is necessary to meet the increase in housing demand in this scenario. This is also the case in our framework. Naturally, the lower the elasticity of the new housing supply, the stronger the amplification

effects are. However, our results indicate that search and matching frictions act as a buffer in this case because they obstruct the direct channel through which credit affects prices: the change in the tenure decision. Interestingly, unlike in the case of no market segmentation, price dispersion may even fall when credit is eased if the new housing supply elasticity is small. This last result offers an additional margin of analysis that may be helpful when assessing the importance of market segmentation in the data.

We have made some simplifying assumptions to establish our results. We have abstracted from the property ladder. Ortalo-Magné and Rady (2006) show that credit relaxation allows households to invest in better, larger homes, pushing prices up. We leave it for future research to examine how the existence of a property ladder affects housing price dispersion. We have also abstracted from the life cycle. This is important as many buyers do not have previous real estate wealth to purchase a new home. According to the National Association of Realtors, around 30 percent of all buyers are first-time buyers. Therefore, credit conditions matter more to them than to repeat buyers. We have assumed that new agents enter the economy each period with zero assets, which somehow resembles the life cycle effect.

In our model, homeowners face no default risk and may sell their homes instantaneously when they become mismatched. Hedlund (2016a 2016b) argues that the joint interaction between tighter credit standards, default risk, and decreasing liquidity is important during a housing bust (see also Head et al. (2023)). A quantitative study of the housing market based on our theory is likely to incorporate several of these additional features.

Finally, the paper focuses on steady states. Studying the transitional dynamics of our model is not trivial. Out of the steady state, the Walrasian price, \bar{p}_t , at which intermediaries purchase homes—which is the key state variable of the model—equals their expected return

in the search market. Since intermediaries carry unsold inventories over time, their expected return depends not only on the prices that prevail in the search market in that period but also in subsequent periods. This means that \bar{p}_t depends on future prices since all price information is summarised by the Walrasian price. In particular, if intermediaries expect higher prices in the future, their current expected return and thus \bar{p}_t will increase (shifting the price schedule that buyers face in the search market upwards). This effect is absent in Hedlund (2016b) and Garriga and Hedlund (2020), because their intermediaries do not carry inventories over time. As a result, the schedule linking prices and congestion levels does not depend on future prices. We leave all these interesting extensions for future work.

Acknowledgments

Support from the Spanish Ministerio de Economía y Competitividad, grants MDM 2014-043, ECO2016-76818-C3-1-P, PID2019-107161GB-C3, PID2020-117354GB-I00, CEX2021-001181-M, and Comunidad de Madrid (Spain), grant EPUC3M11 (V PRICIT), are gratefully acknowledged.

A Housing construction

Assume that housing construction is undertaken by competitive developers, using the non-durable good and new land available for construction that is owned by the government. These developers pay the rental price of land to the government. We proceed as Kaplan et al. (2020) and assume that every period new housing is built according to the production function

$$I_h = B N^{\alpha} L^{1-\alpha}, \tag{A.1}$$

where N is employment in the construction sector and L is new developed land. For simplicity, we assume that L=1 every period. This new land is owned by the government, who taxes away the profits that developers may have in equilibrium. All tax and land rent revenue is used to fund government spending that does not affect agents. As we explain below, the new housing is either bundled into indivisible units of size \hbar (at no cost) or it can be sold in divisible amounts. A developer solves the static problem

$$\max_{I_h,N} \quad \overline{p} I_h - w N$$

s. t.
$$I_h = B N^{\alpha} L^{1-\alpha},$$
 (A.2)

where \bar{p} is the per-unit price of housing that developers charge and w is the wage. The solution to this problem, assuming that L=1, yields a supply function

$$I_h = \left(\frac{\alpha}{w}\right)^{\frac{\alpha}{1-\alpha}} B^{\frac{1}{1-\alpha}} \bar{p}^{\frac{\alpha}{1-\alpha}}, \tag{A.3}$$

which can be written as $i_h = D \, \overline{p}^{\varepsilon}$.

B Stationary distributions

Let \mathcal{X} denote the Borel σ -algebra on $X = A \times Z$. In (9), ψ_i is a measure on X representing the exogenous distribution of immigrants, which ensures that net migration flows are zero. The laws of motion of the distributions of owners and renters are, respectively,

$$\psi_o'(X') = (1 - \pi_\mu) (1 - \xi_o) \int_X Q_o(x, X') d\psi_o + \int_X \Pi_o(x, X') d\psi_b,$$
 (B.4)

$$\psi_r'(X') = \int_X \Pi_r(x, X') d\psi_b, \tag{B.5}$$

where the transition functions $\Pi_o: X \times \mathcal{X} \to [0,1]$ and $\Pi_r: X \times \mathcal{X} \to [0,1]$ give the probability that a non-owner with state x at the moment when the frictional housing market opens will be an owner or a renter with state in X' at the end of the period, respectively. These probabilities are related to the probability that the non-owner (buyer) purchases a home, which depends on the submarket θ she joins. A successful trade implies, not only a change in tenure status but also a change in the financial assets (which again depends on θ).

Specifically,

$$\Pi_o((a,z), X') = \begin{cases}
m_b \left(g_b^{\theta}(a,z) \right), & \text{if } \left(a - (1+\tau_b) p \left(g_b^{\theta}(a,z) \right) \hbar, z \right) \in X', \\
0, & \text{otherwise},
\end{cases}$$
(B.6)

$$\Pi_r((a,z),X') = \begin{cases}
1 - m_b \left(g_b^{\theta}(a,z)\right), & \text{if } (a,z) \in X', \\
0, & \text{otherwise.}
\end{cases}$$
(B.7)

C Properties of the value functions

Let a denote the household's assets. Denote $X = A \times Z$, where $A = [\underline{a}, \infty)$ and $Z = \{z_1, \ldots, z_n\}$ is a finite set of exogenous shocks, $0 < z_1 < z_2 < \cdots < z_n$. Let C(X) be the space of continuous functions $f: X \to \mathbf{R}$, where we consider the usual topology on A and the discrete topology on A. Define the two-dimensional Bellman operator A acting on A and A is A in A i

$$T_{o}(f_{o}, f_{r})(a, z) = \max_{c, a'} \left\{ u(c, \hbar) + \beta (1 - \pi) E_{z} f_{o}(a', z') + \beta \pi E_{z} T_{b}(f_{o}, f_{r}) (a' + (1 - \tau_{s}) \overline{p} \hbar, z') \right\}$$
s.t.
$$c + \frac{1}{R} a' \leq w z + a - \delta \overline{p} \hbar,$$

$$a' \geq -(1 - \zeta) \overline{p} \hbar, \quad c \geq 0$$
(C.8)

$$T_{r}(f_{o}, f_{r})(a, z) = \max_{c, h, a'} \left\{ u(c, \omega h) + \beta E_{z} T_{b}(f_{o}, f_{r}) (a', z') \right\}$$
s.t. $c + \frac{1}{R} a' \leq w z + a - r_{h} h,$
 $a' \geq 0, c \geq 0, 0 \leq h \leq \hbar$
(C.9)

and where $T_b(f_o, f_r)(a, z) =$

$$\max \left\{ \max_{\theta \in D(a)} \left\{ m_b(\theta) \ f_o(a - (1 + \tau_b) p(\theta) \ \hbar, z) + (1 - m_b(\theta)) \ f_r(a, z) \right\}, f_r(a, z) \right\}. \quad (C.10)$$

The feasible correspondence D of the inner maximization problem in (C.10) is defined by

$$D(a) = \{ \theta \in \mathbf{R}_+ : a - (1 + \tau_b) \, p(\theta) \, \hbar + (1 - \zeta) \, \overline{p} \, \hbar \ge 0 \} \quad \text{for } a \in A.$$
 (C.11)

If $D(a) = \emptyset$, we attach the value $-\infty$ to participation, and thus $T_b(f_o, f_r)(a, z) = f_r(a, z)$ in this case. Also, since

$$p(\theta) = \frac{(1 - \frac{1}{R} + \delta)\overline{p}}{m_s(\theta)} + \left(\frac{1}{R} - \delta\right)\overline{p} \quad \text{for all } \theta \in \mathbf{R}_+, \tag{C.12}$$

 $\lim_{\theta\to\infty} p(\theta) = \overline{p}$. Since p is decreasing, $D(a) \neq \emptyset$ if and only if $a > (\tau_b + \zeta) \overline{p} \hbar$. Since p is continuous in \mathbf{R}_{++} , D has closed sections. However, D(a) is not compact. To circumvent

this problem and be able to apply Bergé's Maximum Theorem, we assume that agents choose m_b rather than θ , which is allowed since m_b is strictly monotone. Let

$$\widehat{p}(m_b) = \frac{\left(1 - \frac{1}{R} + \delta\right)\overline{p}}{\widehat{m}_s(m_b)} + \left(\frac{1}{R} - \delta\right)\overline{p} \quad \text{for } m_b \in (0, 1), \tag{C.13}$$

and $\widehat{p}(0) = \overline{p}$. The function \widehat{p} is continuous in [0,1) since it is the composition of two continuous functions when $0 < m_b < 1$ and, for $m_b = 0$, $\lim_{m_b \to 0^+} \widehat{p}(m_b) = \lim_{\theta \to \infty} p(\theta) = \overline{p}$. Also, since \widehat{m}_s is strictly decreasing and $-\widehat{m}_s'/\widehat{m}_s$ is non decreasing, \widehat{p} is strictly increasing and strictly convex. Finally, $\lim_{m_b \to 1^-} \widehat{p}(m_b) = \lim_{\theta \to 0^+} p(\theta) = \infty$. By choosing m_b as the new decision variable, the feasible correspondence D becomes \overline{D} , defined by

$$\overline{D}(a) = \{ m_b \in [0, 1) : a - (1 + \tau_b) \, \widehat{p}(m_b) \, \hbar + (1 - \zeta) \, \overline{p} \, \hbar \ge 0 \}.$$
 (C.14)

The sections of \overline{D} are nonempty and compact for $a - (1 + \tau_b) \, \widehat{p}(m_b) \hbar + (1 - \zeta) \, \overline{p} \hbar > 0$. In fact, when nonempty, $\overline{D}(a)$ is the bounded and closed interval $\left[0, \widehat{p}^{-1} \left((a/\hbar + (1-\zeta) \, \overline{p})/(1+\tau_b)\right)\right]$. Problem (C.10) thus transforms into $T_b(f_o, f_r)(a, z) =$

$$\max \left\{ \max_{m_b \in \overline{D}(a)} \left\{ m_b f_o \left(a - (1 + \tau_b) \, \widehat{p}(m_b) \, \hbar, z \right) + (1 - m_b) \, f_r \left(a, z \right) \right\}, f_r(a, z) \right\}.$$
 (C.15)

In what follows, we assume that the minimum rental-unit size is $\varepsilon > 0$, so $0 < \epsilon \le h \le \hbar$. This is an innocuous assumption since the utility of renting 0 units in $-\infty$. Also, we assume that the poorest and less productive owner can sustain a strictly positive level of consumption at the borrowing limit, $w z_1 + \underline{a} > \delta \overline{p} \hbar + (1 - \zeta) \overline{p} \hbar / R > 0$. In the same way, the poorest and less productive renter can sustain a strictly positive level of consumption when renting maximum-sized units, $w z_1 + \underline{a} > r_h \hbar$. Since u is non decreasing both with respect to c and h, this assumption assures that a positive level of consumption is always possible for both owners and renters, so that their utility functions remain bounded from below:

$$u(c,\hbar) \ge u_o := u(w z_1 + \underline{a} + \delta \,\overline{p}\,\hbar + (1 - \zeta)\,\overline{p}/R, \hbar) > -\infty$$

$$u(c,\omega h) \ge u_r := u(w z_1 - r_h \,h + a, \omega \,\varepsilon) > -\infty, \tag{C.16}$$

for all c > 0, $\varepsilon < h \le h_r$.

Let $\underline{u} = \min\{u_o, u_r\}$. Theorem 1 below uses (C.16) to deal with the utility functions postulated in the calibration and numerical exercises, but allows for unbounded from above utilities (e.g., logarithmic). In this latter case, we need to control for their rate of growth on the feasible correspondence, as well as for the size of the discount factor β to guarantee that the dynamic programming equations define a contraction operator. To this end, consider the sequence $\{a_0, a_1, \ldots, a_i, \ldots\}$, defined by

$$a_{j} = \left(\frac{Rw z_{n} + R\delta \overline{p} \hbar}{R - 1} + \underline{a}\right) R^{j} - \frac{Rw z_{n} + R\delta \overline{p} \hbar}{R - 1}, \quad j = 0, 1, 2, \dots,$$
 (C.17)

and recall that $z_n = \max Z$. Note that $\underline{a} \leq a_j \leq a_{j+1}, \ a_j \to \infty$ as $j \to \infty$, and $a_0 = \underline{a}$. Let

$$u_{j}^{o} = \max_{a \in [\underline{a}, a_{j}]} \left| u \left(w z_{n} + a + \frac{(1 - \zeta) \overline{p} \, \hbar}{R}, \hbar \right) \right|,$$

$$u_{j}^{r} = \max_{a \in [a, a_{j}]} \left| u \left(w z_{n} - r_{h} + a, \omega \varepsilon \right) \right|,$$

and $u_j = \max\{u_j^o, u_j^r\}$. Note that both u_j^o and u_j^r are well defined because u is continuous and by (C.16). Define

$$v_j := \sum_{i=j}^{\infty} \beta^{i-j} u_j, \quad \text{for } j = 0, 1, 2, \dots$$
 (C.18)

The following theorem establishes the existence of a unique solution to the Bellman equation in a suitable class of functions. The result covers both the bounded and unbounded-frombelow cases under the hypotheses discussed above.

Theorem 1. Suppose that

$$\overline{u} := \lim_{j \to \infty} \frac{u_{j+1}}{u_j} < \frac{1}{\beta}. \tag{C.19}$$

Then, the dynamic programming equations (C.8), (C.9) and (C.10) admit unique continuous solutions W_o , W_r and W_b , respectively, in the class of functions \mathcal{F} defined by

$$\mathcal{F} = \left\{ f \in C(X) : f(a, z) \ge \frac{\underline{u}}{1 - \beta}, \right.$$

$$for all \ a \in A, \ z \in Z, \ and \ \max_{a \in [\underline{a}, a_j]} f(a) \le v_j, \ for \ all \ j = 0, 1, \dots \right\}. \quad (C.20)$$

Moreover, both W_o and W_r are strictly increasing and W_b is non decreasing.

Proof. Let $(f_o, f_r) \in \mathcal{F} \times \mathcal{F}$. If $a \leq (1+\tau_b) \, \overline{p} \, \hbar - (1-\zeta) \, \overline{p} \, \hbar$, the optimal choice in the frictional market is θ_0 , and so $T_b(f_o, f_r)(a, z) = f_r(a, z)$, which is continuous. When $a > (1+\tau_b) \, \overline{p} \, \hbar - (1-\zeta) \, \overline{p} \, \hbar$, the function $(a, z, m_b) \mapsto m_b \, f_o \, (a - (1+\tau_b) \, \widehat{p}(m_b) \hbar, z) + (1-m_b) \, f_r \, (a, z)$ is continuous and the correspondence \overline{D} defined in (C.14) is nonempty valued, compact valued, and continuous. Hence, by the Theorem of the Maximum, the value function

$$\max_{m_b \in \overline{D}(a)} \left\{ m_b f_o \left(a - (1 + \tau_b) \, \widehat{p}(m_b) \hbar, z \right) + (1 - m_b) \, f_r \left(a, z \right) \right\}$$
 (C.21)

is continuous. Since $T_b(f_o, f_r)$ is defined as the maximum between this value function and f_r , it is also continuous. It follows that the functions defining the right-hand side of $T_o(f_o, f_r)$ and $T_r(f_o, f_r)$ given in (C.8) and (C.9), respectively, are continuous. Moreover, the feasible correspondence is nonempty valued, continuous, and compact valued in both cases. Hence, by the Theorem of the Maximum, both $T_o(f_o, f_r)$ and $T_r(f_o, f_r)$ are continuous. Let us see that $T_i(\mathcal{F} \times \mathcal{F}) \subseteq \mathcal{F}$, for i = o, r, b. Let $(f_o, f_r) \in \mathcal{F} \times \mathcal{F}$. By the definition of T_b as the maximum of a convex combination of f_o and f_r , it is clear that $T_b(f_o, f_r) \ge \frac{u}{1-\beta}$. Plugging

this inequality into (C.8) and (C.9), we obtain

$$T_o(f_o, f_r)(a, z) \ge \max_{c, a'} u(c, \hbar) + \beta \frac{\underline{u}}{1 - \beta} \ge \underline{u} + \beta \frac{\underline{u}}{1 - \beta} = \frac{\underline{u}}{1 - \beta},$$
 (C.22)

and

$$T_r(f_o, f_r)(a, z) \ge \max_{c, h, a'} u(c, \omega h) + \beta \frac{\underline{u}}{1 - \beta} \ge \underline{u} + \beta \frac{\underline{u}}{1 - \beta} = \frac{\underline{u}}{1 - \beta}, \tag{C.23}$$

respectively. On the other hand,

$$T_b(f_o, f_r)(a, z) \le m_b f_o (a - (1 + \tau_b) \, \widehat{p}(m_b) \hbar, z) + (1 - m_b) f_r (a, z) \le m_b v_j + (1 - m_b) v_j = v_j$$
 (C.24)

and $T_b(f_o, f_r)(a, z) \leq f_r(a, z) \leq v_j$, for all $a \in [\underline{a}, a_j]$, for all $j = 0, 1, \ldots$ Hence, given that for any $a \in [\underline{a}, a_j]$, $\overline{D}(a) \subseteq [\underline{a}, a_{j+1}]$ by the definition of v_j given in (C.19), we have

$$T_o(f_o, f_r)(a, z) \le u_j + \beta v_{j+1} = v_j, \text{ for all } a \in [\underline{a}, a_j].$$
 (C.25)

By a similar computation, $T_o(f_o, f_r)(a, z) \leq v_j$ for all $a \in [\underline{a}, a_j]$. It thus follows that $T_i(\mathcal{F} \times \mathcal{F}) \subseteq \mathcal{F}$, for all i = o, r, b. Consider now C(X) with the topology generated by the countable family of seminorms $||f||_j = \max_{a \in [\underline{a}, a_j], z \in Z} |f(a, z)|$, for all $j = 0, 1, \ldots$ This family is separated $(||f||_j = 0 \text{ for all } j \text{ implies that } f \text{ is the null function})$. Since the compact intervals $[\underline{a}, a_j]$ form an increasing family that covers A and they have nonempty interiors, and the space Z is finite, the space C(X) is complete with this topology (see Rincón-Zapatero and Rodríguez-Palmero, 2003). Consider the product space $\mathcal{F} \times \mathcal{F}$ with the seminorms $||(f_o, f_r)||_j = \max\{||f_o||_j, ||f_r||_j\}$, for $j = 0, 1, \ldots$ and $(f_o, f_r) \in \mathcal{F} \times \mathcal{F}$. It is clear that $\mathcal{F} \times \mathcal{F}$ is complete with this topology, thus closed. Consider the series $\sum_{j=0}^{\infty} c^{-j} u_j$, with $c > \overline{u}$, where \overline{u} was defined in (C.19). By the ratio test and by (C.19),

$$\lim_{j \to \infty} \frac{c^{-(j+1)} u_{j+1}}{c^{-j} u_j} = \frac{\overline{u}}{c} < 1, \tag{C.26}$$

so the series converges. Moreover, since $\beta \overline{u} < 1$, it is possible to choose $c > \overline{u}$ with $\beta c < 1$. Following Theorem 4 in Rincón-Zapatero and Rodríguez-Palmero (2003), $T = (T_o, T_r)$ is a local contraction on $\mathcal{F} \times \mathcal{F}$, so T admits a unique fixed point in $\mathcal{F} \times \mathcal{F}$, that is, there are unique $W_o \in \mathcal{F}$, $W_r \in \mathcal{F}$ such that $T_o(W_o, W_r) = W_o$ and $T_r(W_o, W_r) = W_r$. Also, $T_b(W_o, W_r) = W_b$ is the buyer's value function.

To prove that W_o and W_r are increasing in a, let $z \in Z$ be fixed and let $a_1 < a_2$. Then $\overline{D}(a_1) \subseteq \overline{D}(a_2)$, since \widehat{p} , as the composition of two decreasing functions, is increasing. Let $(f_o, f_r) \in \mathcal{F} \times \mathcal{F}$, where both f_o and f_r are non decreasing. Then $m_b f_o (a - (1 + \tau_b) \widehat{p}(m_b)\hbar, z) + (1 - m_b) f_r (a, z)$ is non decreasing in a, since $0 \le m_b < 1$.

Hence,

$$\max_{m_{b} \in \overline{D}(a_{1})} \left\{ m_{b} f_{o} \left(a_{1} - (1 + \tau_{b}) \, \widehat{p}(m_{b}) \hbar, z \right) + (1 - m_{b}) \, f_{r} \left(a_{1}, z \right) \right\}
\leq \max_{m_{b} \in \overline{D}(a_{1})} \left\{ m_{b} f_{o} \left(a_{2} - (1 + \tau_{b}) \, \widehat{p}(m_{b}) \hbar, z \right) + (1 - m_{b}) \, f_{r} \left(a_{2}, z \right) \right\}
\leq \max_{m_{b} \in \overline{D}(a_{2})} \left\{ m_{b} f_{o} \left(a_{2} - (1 + \tau_{b}) \, \widehat{p}(m_{b}) \hbar, z \right) + (1 - m_{b}) \, f_{r} \left(a_{2}, z \right) \right\}.$$

It follows that $T_b(f_o, f_r)$ is continuous and, being the maximum of two non-decreasing functions, it is also non decreasing. Plugging this result into the definitions of T_o and T_r , we get, by the same reasoning, that both $T_b(f_o, f_r)$ and $T_r(f_o, f_r)$ are non decreasing, since the feasible correspondence of both problems is increasing in a. Actually, both $T_b(f_o, f_r)$ and $T_r(f_o, f_r)$ are strictly increasing, since the utility functions are increasing. Finally, the subset of non-decreasing functions of \mathcal{F} is closed, so the fixed points W_o , W_r and W_b are non decreasing. However, in the case of W_o and W_r , they are increasing by the previous argument, as they satisfy $T_o(W_o, W_r) = W_o$ and $T_b(W_o, W_r) = W_b$, respectively.

The general theorem above applies to the utility functions used in the calibration of the model in Section 4.3.

COROLLARY 1. The conclusions of Theorem 1 hold under the same hypotheses when

$$u(c,h) = \frac{c^{1-\sigma}}{1-\sigma} + \phi \frac{h^{1-\sigma}}{1-\sigma}, \quad \phi > 0,$$

for any $\sigma \geq 1$, or when $\sigma < 1$ but $R^{1-\sigma}\beta < 1$.

Note that $\sigma = 1$ corresponds to $u(c, h) = \ln c + \phi \ln h$.

Proof. We only need to show that (C.19) holds. Note that $u(\cdot, h)$ is increasing in cases 1 and 2. When $\sigma > 1$, u is negative and bounded above. The sequence $\{u_j\}$ defined just above Theorem 1, being increasing and bounded is convergent, thus $\overline{u} = 1 < 1/\beta$. When $\sigma < 1$, u is positive but unbounded from above. Given the definition of a_j made n the proof of Theorem 1, it is immediate to see that

$$\overline{u} = \lim_{j \to \infty} \frac{u_{j+1}^o}{u_j^o} = \lim_{j \to \infty} \frac{\phi \left(w z_n + a_{j+1} + \frac{(1-\zeta)\overline{p}}{R} \right)^{1-\sigma} + v(\hbar)}{\phi \left(w z_n + a_j + \frac{(1-\zeta)\overline{p}}{R} \right)^{1-\sigma} + v(\hbar)} = R^{1-\sigma}, \tag{C.27}$$

hence $R^{1-\sigma} < \frac{1}{\beta}$ assures that the hypothesis of Theorem 1 are fulfilled. In the logarithmic case, where $\sigma = 1$, u_j^o is bounded by $|\log{(w + a_j + ((1 - \zeta)\overline{p})/R)}| + \phi |\log{\hbar}|$ for large enough j. The ratio

$$\frac{\left|\log\left(w + a_{j+1} + \frac{(1-\zeta)\overline{p}}{R}\right)\right| + \phi\left|\log\hbar\right|}{\left|\log\left(w + a_{j} + \frac{(1-\zeta)\overline{p}}{R}\right)\right| + \phi\left|\log\hbar\right|}$$
(C.28)

tends to 1 as $j \to \infty$, so (C.19) is satisfied. A similar computation holds for u_i^r .

D Differentiability, Euler equations and concavity

In this section, we prove differentiability of the value functions along the optimal paths, obtain rigorously the Euler equations and prove concavity of the value functions in the participation region. Our results are based on a generalization of the Envelope Theorem that we develop in Theorem 2, and on the approach recently introduced in Rincón-Zapatero (2020) for dealing with non-concave stochastic dynamic programming problems. Theorem 2 characterizes the so-called Fréchet differentials of the value function, which is a rather weak concept of differentiability. This is especially well suited for studying the household's problem, where, aside from non concavity, it is not legitimate to assume differentiability of the buyer's value function in the definition of (C.8) and (C.9). This is the main reason for which other approaches to prove differentiability of the value function in a non-concave framework (as those explored in Dechert and Nishimura (1983), Milgrom and Segal (2002), or Clausen and Strub (2020)) do not apply to our setting (Menzio et al. (2013) in a related model enumerate other reasons that also apply to our model). Thanks to the results that we introduce in this section, we do not need to introduce lotteries but work directly within the original non-concave framework. We prove rigorously that the Euler equations still hold as necessary conditions of optimality, so they can be used to compute the optimal policies. We establish a link between the concavity of the value functions and the monotonicity of the optimal consumption policies.

We introduce the concepts of Fréchet super- and subdifferentials of a function (Fsuperdifferential and F-subdifferential, henceforth) to simplify the presentation and the proofs that follow. For a continuous function $f:\Omega\subseteq\mathbf{R}^n\to\mathbf{R}$, where Ω is an open set, the vector $p \in \mathbf{R}^n$ belongs to the F-superdifferential of f at $x_0 \in \Omega$, $D^+f(x_0)$, if and only if there exists a continuous function $\varphi:\Omega\longrightarrow \mathbf{R}$ which is differentiable at x_0 with $D\varphi(x_0) = p$, $f(x_0) = \varphi(x_0)$ and $f - \varphi$ has a local maximum at x_0 . Similarly, $p \in \mathbf{R}^n$ belongs to the F-subdifferential of f at $x_0 \in \Omega$, $D^-f(x_0)$, if and only if there exists a continuous function $\varphi:\Omega\longrightarrow \mathbf{R}$ which is differentiable at x_0 with $D\varphi(x_0)=p$, $f(x_0)=\varphi(x_0)$ and $f-\varphi$ has a local minimum at x_0 . $D^+f(x_0)$ and $D^-f(x_0)$ are closed convex (and possible empty) subsets of \mathbb{R}^n . Yet, if f is differentiable at x_0 , then both $D^+f(x_0)$ and $D^-f(x_0)$ are nonempty and $D^+f(x_0) = D^-f(x_0) = \{Df(x_0)\}$. Reciprocally, if for a function f, both $D^+f(x_0)$ and $D^-f(x_0)$ are nonempty, then f is differentiable at x_0 and $D^+f(x_0) = D^-f(x_0) = \{Df(x_0)\}$, where Df denotes the derivative of f. Given two continuous functions f_1 and f_2 , two nonnegative numbers λ_1 and λ_2 and $p_i \in D^+f_i(x)$, for $i = 1, 2, \lambda_1p_1 + \lambda_2p_2 \in D^+(\lambda_1f_1 + \lambda_2f_2)(a)$. A similar proposition holds for D^- . Another property that we will use is that, whenever x_0 is a local maximum of f in Ω , $0 \in D^+f(x_0)$. Finally, $D^+f(x_0) \neq \emptyset$ if the function f is concave. See, for instance, Bardi and Capuzzo-Dolcetta (1997) for these and for other properties of the F-super– and subdifferentials of a function.

The next theorem characterizes the F-differentials of the value function

$$f(x) = \max_{y \in \Gamma(x)} F(x, y),$$

where $F: X \times Y \to \mathbf{R}$ is continuous, with $X, Y \subseteq \mathbf{R}^n$, and where Γ is a correspondence from X to Y is nonempty, compact valued and continuous. The result is well known in the case in which the correspondence Γ is constant (i.e., when $\Gamma(x) = Y$ for all $x \in X$), but for the

general case, it is a generalization of the Benveniste–Scheinkman envelope argument which applies to non-concave problems.

THEOREM 2. Consider the problem described above, $f(x) = \max_{y \in \Gamma(x)} F(x, y)$. Let x_0 be an interior point of X and $y_0 \in \Gamma(x_0)$ satisfying:

- (i) $f(x_0) = F(x_0, y_0)$, and
- (ii) there is a ball $B(x_0,\varepsilon)$ in X with center x_0 and radius $\varepsilon > 0$, such that for all $x \in B(x_0,\varepsilon)$, $y_0 \in \Gamma(x)$.

Then $D_x^- F(x_0, y_0) \subseteq D^- f(x_0)$ and $D^+ f(x_0) \subseteq D_x^+ F(x_0, y_0)$, where $D_x^{\pm} F(x_0, y_0)$ denotes the F-upper/lower differential of the function $x \mapsto F(x, y_0)$.

Proof. By Bergé's Theorem, f is continuous and the optimal policy correspondence is nonempty. Assumptions (i) and (ii) ensure that the function $x \mapsto f(x) - F(x, y_0)$ is well defined on the ball $B(x_0, \varepsilon)$ and attains a local minimum at x_0 . If $D_x^- F(x_0, y_0)$ is empty, there is nothing to prove. Suppose that it is nonempty. Let φ be continuous in $B(x_0, \varepsilon)$ and differentiable at x_0 such that $F(x, y_0) - \varphi(x)$ has a local minimum at x_0 and $F(x_0, y_0) = \varphi(x_0)$. Then $f(x) - \varphi(x) \ge F(x, y_0) - \varphi(x) \ge 0$ and $f(x_0) - \varphi(x_0) = F(x_0, y_0) - \varphi(x_0) = 0$ by (i). Thus x_0 is a local minimum of $f - \varphi$, and so $D\varphi(x_0) \in D^- f(x_0)$. Now, if $D^+ f(x_0) = \emptyset$ then $D^+ f(x_0) \subseteq D_x^+ F(x_0, y_0)$, trivially. If $D^+ f(x_0) \ne \emptyset$, let φ be continuous in $B(x_0, \varepsilon)$ such that $D\varphi(x_0) \in D^+ f(x_0)$ and $f - \varphi$ has a local maximum at x_0 , with $(f - \varphi)(x_0) = 0$. Then $F(x, y_0) - \varphi(x) \le f(x) - \varphi(x) \le 0 = F(x_0, y_0) - \varphi(x_0)$, for all $x \in B(x_0, \varepsilon)$. Hence, x_0 is a maximum of $x \mapsto F(x, y_0) - \varphi(x)$, and so $D\varphi(x_0) \in D_x^+ F(x_0, y_0)$.

REMARK 1. The theorem is a generalization of the classical Envelope Theorem of dynamic programming, since when the value function f is concave, $D^+f(x_0) \neq \emptyset$. If F is differentiable with respect to a then $D_x^-F(x_0,y_0) \neq \emptyset$, and hence $D^-f(x_0) \neq \emptyset$. Both Fréchet differentials of f are then nonempty and thus f is differentiable. Note that $D_x^-F(x_0,y_0) \neq \emptyset$ is much weaker than the assumption of differentiability of F. On the other hand, (ii) is satisfied when (x_0,y_0) is an interior point of the graph of Γ , although it may be fulfilled more generally, as we will show in our housing model.

We will apply the above theorem to show the validity of the Euler equations in our model, which is a non-trivial issue due to the lack of concavity. Although the household problem we study is stochastic, the theorem adapts easily since the set of shocks is finite. The properties of differentiability and concavity of the functions involved in our model have to be understood once $z \in Z$ is fixed. In particular, we will use the same notation $D^{\pm}f(x,z)$ for the upper or lower differential of the mapping $x \mapsto f(x,z)$, where z is fixed, for a function f that depends on the variables (x,z). Also, we will use the notation f'(x,z) for the derivative of f with respect to x with preference over the more involved $D_x f(x,z)$ or $\frac{\partial f}{\partial x}(x,z)$, since z plays the role of an exogenous parameter.

After this preliminary exposition, we turn to our specific problem, given by (C.8)–(C.10). In the results that follow, we will assume that there are selections of g_o^a , g_r^a , g_r^b and g_b^a such that g_o^a and g_r^a are interior, and

$$0 \le g^{\theta}(a, z) < p^{-1} \left(\frac{a + (1 - \zeta)\overline{p}\hbar}{(1 + \tau_b)} \right) \hbar , \qquad (D.29)$$

for all $a \in A$. We do not assume uniqueness of the optimal policies. From (C.9), the renter's consumption and housing choices, when interior, are related by the optimality condition

$$r_h u_c(g_r^c(a, z), \omega g_r^h(a, z)) = \omega u_h(g_r^c(a, z), \omega g_r^h(a, z)).$$

Thus, since u is concave, the assumption $u_{ch} > 0$ guarantees that g_r^c and g_r^h have the same monotonicity properties with respect to a. We will assume that u is of class C^2 and that $u_{ch} > 0$ holds.

Our strategy for proving that the value functions are differentiable at the optimal policies, consists of showing that both the F-subdifferential and the F-superdifferential of the continuation value functions E_zW_o and E_zW_b are nonempty. This is key to show the validity of the Euler equations and to link concavity of W_o and W_r with the renter's and owner's optimal consumption being non-decreasing. The Euler equations are used in the computation part of the model combined with endogenous grid method (see Section F.2.2) and concavity allows us to prove differentiability of the value functions, which is used to derive the sorting result and to characterize the participation thresholds in the competitive search market (see Section 3.4.3). All this program is made possible thanks to Theorem 2, complemented with the results obtained in Rincón-Zapatero (2020). However, this approach does no apply directly to the Bellman equations satisfied by W_o , W_r and W_b , due to their complex structure, so we need to elaborate a bit more.

Lemmas 1, 2 and 3 below deal with the F-differentials of the value functions, Propositions 6 and 7 establish the Euler equations for renters and owners, and differentiability of E_zW_b and E_zW_o , respectively. Concavity of W_r and W_o is proved in Propositions 8 and 9. Differentiability of the value functions W_r and W_o at the optimal policies is proved in Corollary 2.

```
LEMMA 1. Let a_0 > \underline{a} and z \in Z. Then

(i) u_c(g_o^c(a_0, z), \hbar) \in D^-W_o(a_0, z), and

(ii) u_c(g_o^c(a_0, z), \omega g_r^h(a_0, z)) \in D^-W_r(a_0, z).
```

Proof. For $a_0 > \underline{a}$ and $z \in Z$, $W_o(a_0, z)$ and $W_r(a_0, z)$ satisfy the Bellman equations (C.8) and (C.9), respectively. Since both $g_o^a(a_0, z)$ and $g_r^a(a_0, z)$ are interior and the feasible correspondence is a closed interval, there is an open interval I, centered at a_0 , such that both $g_o^a(a_0, z)$ and $g_r^a(a_0, z)$ belong to D(a) for all $a \in I$. Thus (i) and (ii) in Theorem 2 hold. To prove statement (i) in the lemma, consider the function F defined by

$$F(a, g_o^a(a_0, z), z) = u(wz + a - \delta \overline{p}\hbar - g_o^a(a_0, z)/R, \hbar) + \beta (1 - \pi) E_z W_o(g_o^a(a_0, z), z') + \beta \pi E_z W_b(g_o^a(a_0, z) + (1 - \tau_s) \overline{p}\hbar, z'),$$

which is differentiable with respect to a, with derivative $u_c(g_o^c(a_0, z), \hbar)$ at $a = a_0$, since the second and third summands in the definition of F are constant. Note that $W_o(a_0, z) = F(a_0, g_o^a(a_0, z), z)$ and $W_o(a, z) \geq F(a, g_o^a(a_0, z), z)$. Thus Theorem 2 implies $u_c(g_o^c(a_0, z), \hbar) \in D^-W_o(a_0, z)$. In order to prove statement (ii), let now the function F be defined by

$$F(a, g_r^a(a_0, z), z) = u\left(wz + a - r_h h - g_r^a(a_0, z) / R, \omega g_r^h(a_0, z)\right) + \beta E_z W_b\left(g_r^a(a_0, z), z'\right),$$

which is differentiable with respect to a, with derivative $u_c(g_r^c(a_0, z), \omega g_r^h(a_0, z))$ at $a = a_0$. Note that $W_r(a_0, z) = F(a_0, g_r^a(a_0, z), z)$ and $W_r(a, z) \ge F(a, g_r^a(a_0, z), z)$. Hence, Theorem 2 implies $u_c(g_r^c(a_0, z), \omega g_r^h(a_0, z)) \in D^-W_r(a_0, z)$.

To prove that D^-W_b is nonempty is a bit more involved. We rewrite the problem of a potential buyer in an equivalent form. Let us define $a_{\min} = (1 + \tau_b) \overline{p}\hbar - (1 - \zeta) \overline{p}\hbar = (\zeta + \tau_b) \overline{p}\hbar$. This is the threshold value of a above which D(a), as defined in (C.11), is nonempty. Remember the definition of $a_{\text{part}}(z) > a_{\min}$ as the maximum $a > a_{\min}$ such that $g^{\theta}(a, z) = \theta_0$ (if it exists.) Let, for $z \in Z$, the function

$$W(a, m_b, z) = \begin{cases} W_r(a, z), & \text{if } a \le a_{\min}, m_b \in [0, 1], \\ m_b (W_o(a - (1 + \tau_b)\widehat{p}(m_b)\hbar, z) - W_r(a, z)) \\ +W_r(a, z), & \text{if } a > a_{\min}, m_b \in \overline{D}(a), \end{cases}$$
(D.30)

where $\widehat{p}(m_b)$ in (C.13) and $\overline{D}(a)$ in (C.14). Let $\widetilde{D}(a) = \{0\}$ for $a \leq a_{\min}$, and $\widetilde{D}(a) = \overline{D}(a)$ for $a > a_{\min}$. The correspondence \widetilde{D} is nonempty, compact valued, and continuous. Formally, we are identifying the choice θ_0 in the original problem with $m_b = 0$. Given this, it is clear that the original problem is equivalent to the following new formulation: $\max W(a, m_b, z)$ subject to $m_b \in \widetilde{D}(a)$. Note that W is piecewise continuous and, when restricted to the graph of \widetilde{D} , it is continuous. To see this, let $(a_n, (m_b)_n)$ be a sequence converging to (a_{\min}, m_b) along the graph of \widetilde{D} , where $m_b \in [0, 1]$, then for $a_n > a_{\min}$, $(m_b)_n = \widehat{p}^{-1}(a_n) \to \widehat{p}^{-1}(a_{\min}) = 0$, and for $a_n < a_{\min}$, $(m_b)_n = 0$. Hence,

$$W(a_n, (m_b)_n, z) \to 0 \cdot (W_o(0, z) - W_r(a_{\min}), z) + W_r(a_{\min}, z) = W_r(a_{\min}, z) = W(a_{\min}, 0, z),$$

as $n \to \infty$. Since $m_b = 0$ is feasible for any a and $g_b^{\theta}(a, z) = 0$ in the region $a \le a_{\text{part}}(z)$, $W_b(a, z) = W_r(a, z)$ in this region.

LEMMA 2. Let $a_0 > \underline{a}$ and $z \in Z$. Then $D^-W_b(a_0, z) = D^-W_r(a_0, z)$, for $a_0 < a_{\text{part}}(z)$, and

$$m_b\left(g_b^{\theta}(a_0,z)\right) p_o + \left(1 - m_b\left(g_b^{\theta}(a_0,z)\right)\right) p_r \in D^-W_b(a_0,z), \quad for \ a_0 > a_{\text{part}}(z), \quad \text{(D.31)}$$

where $p_o = u_c \left(g_o^c(a_0 - (1 + \tau_b) p(g_b^\theta(a_0, z)), z), \hbar \right)$ and $p_r = u_c(g_r^c(a_0, z), \omega g_r^h(a_0, z))$.

Proof. For $\underline{a} < a < a_{\text{part}}(z)$, $W_b(a,z) = W_r(a,z)$, so (i) is trivial. Let now $a_0 > a_{\text{part}}(z)$. Since g_b^{θ} is interior, the optimal $g^{m_b}(a_0,z)$ is interior. Thus the function of a

$$F(a, g^{m_b}(a_0, z), z) = g^{m_b}(a_0, z)W_o(a - (1 + \tau_b)\widehat{p}(g^{m_b}(a_0, z))\hbar, z) + (1 - g^{m_b}(a_0, z))W_r(a, z))$$
(D.32)

is well defined in a suitable interval centered at a_0 . Although we can not assert that F is differentiable with respect to a, as we have not proved yet differentiability of W_o and W_r , we can prove that 16 $D_a^-F(a_0, g^{m_b}(a_0, z), z) \neq \emptyset$. To see this, take

$$p_o \in D^- W_o (a_0 - (1 + \tau_b) \, \widehat{p}(g^{m_b}(a_0, z)\hbar), z)$$
 and $p_r \in D^- W_r(a_0, z),$

¹⁶This is one of the advantages of working with F-sub or superdifferentials, and a sample of the usefulness of Theorem 2 and how it relaxes the classical assumption of differentiability. Note that at this stage nothing is known about the differentiability of E_zW_o and E_zWb , and consequently about the auxiliary function F;

which exist by Lemma 1. By the property of convexity of the differentials mentioned just above Theorem 2, $g^{m_b}(a_0, z) p_o + (1 - g^{m_b}(a_0, z)) p_r \in D_a^- F(a_0, g^{m_b}(a_0, z), z)$, or, equivalently,

$$m_b\left(g_b^{\theta}(a_0,z)\right) p_o + \left(1 - m_b\left(g_b^{\theta}(a_0,z)\right)\right) p_r \in D_a^- F(a_0, g_b^{\theta}(a_0,z), z),$$
 (D.33)

with p_o and p_r as described in the statement of the lemma. Since $D_a^- F(a_0, g_b^\theta(a_0, z), z) \subseteq D^- W_b(a_0, z)$ by Theorem 2, the result in the lemma holds.

The fact that the lower F-subdifferential of the value function is nonempty is not enough to get differentiability, since the value functions need not be concave and hence the F-superdifferential could be empty. Below we follow the path initiated in Rincón-Zapatero (2020) to prove differentiability in the absence of concavity, which uses the optimality condition in the Bellman equation, where the value function appears both at the left and the right of the equality defining the functional equation. This will provide us with conditions for the nonemptyness of the F-superdifferential of the value functions at the optimal policies.

The following results deal with the F-superdifferentials of the value functions. Actually, due to the stochastic nature of the problem, what is characterized is the F-superdifferentials of the expected value functions (at the optimal policies). In consequence, what can be asserted with full generality is the differentiability of the expected value functions, and not the value functions themselves. This was pointed out for the first time in Rincón-Zapatero (2020).

Lemma 3. Let
$$a_0 > \underline{a}$$
. Then $\frac{1}{\beta R} u_c(g_r^c(a_0, z), \omega g_r^h(a_0, z)) \in D^+ E_z W_b(g_r^a(a_0, z), z')$.

Proof. Consider the Bellman equation (C.9) and the function of a' given by

$$F(a_0, a', z) := u(wz + a_0 - r_h h - a'/R, \omega q_r^h(a_0, z)) + \beta E_z W_h(a', z'). \tag{D.34}$$

Since $g_r^a(a_0,z)$ is an interior maximizer to the Bellman equation (C.9), $0 \in D_{a'}^+ F(a_0,g_r^a(a_0,z),z)$. But, since u is differentiable, $D_{a'}^+ F = \{-u_c/R\} + \beta D^+ E_z W_b$, where we have omitted the arguments. Hence, $\frac{1}{\beta R} u_c(g_r^c(a_0,z),\omega g_r^h(a_0,z)) \in D^+ E_z W_b(g_r^a(a_0,z),z')$.

Our next result shows that E_zW_b is differentiable at the renter's optimal policy, and establishes the validity of the renter's Euler equation.

PROPOSITION 6. Let $a > \underline{a}$, $z \in Z$. Then E_zW_b is differentiable at $a' = g_r^a(a, z) \neq a_{\text{part}}(z)$, with derivative

$$[E_z W_b]'(a', z') = \frac{1}{\beta R} u_c(g_r^c(a', z), \omega g_r^h(a', z))$$

and the Euler equation

$$-\frac{1}{\beta R} u_c(g_r^c(a, z), \omega g_r^h(a, z)) + E_z u_c(g_r^c(a', z'), \omega g_r^h(a', z')) = 0,$$

without resorting to the a weaker concept of differentiability as the Fréchet-differentials, we could not move forward.

for $a' = g_r^a(a, z) < a_{\text{part}}(z)$ and

$$-\frac{1}{\beta R} u_c(g_r^c(a, z), \omega g_r^h(a, z)) + E_z \left(m_b \left(g_b^{\theta}(a', z') \right) u_c \left(g_o^c(a' - (1 + \tau_b) p(g_b^{\theta}(a', z'))), \hbar \right) + \left(1 - m_b \left(g_b^{\theta}(a', z') \right) \right) u_c(g_r^c(a', z'), \omega g_r^h(a', z')) \right) = 0,$$

for $a' = g_r^a(a, z) > a_{part}(z)$, holds.

Proof. Let $a > \underline{a}$ and $z \in Z$ such that $a' = g_r^a(a, z) \le a_{\text{part}}(z)$. By Lemma 1 and Lemma 2, $u_c(g_r^c(a_0), \omega g_r^h(a_0, z)) \in D^-W_b(a_0, z)$. By the properties of the differentials listed above,

$$E_z u_c(g_r^c(a', z'), \omega g_r^h(a', z')) \in E_z D^- W_b(a', z').$$
 (D.35)

Similarly, if $g_r^a(a,z) > a_{\text{part}}(z)$, we have

$$E_{z}\left(m_{b}\left(g_{b}^{\theta}(a',z')\right)u_{c}\left(g_{o}^{c}(a'-(1+\tau_{b})p(g_{b}^{\theta}(a',z'))),\hbar\right) + \left(1-m_{b}\left(g_{b}^{\theta}(a',z')\right)\right)u_{c}(g_{r}^{c}(a',z'),\omega g_{r}^{h}(a',z'))\right)$$
(D.36)

belongs to $D^-E_zW_b(a',z')$, where $a'=g_r^a(a,z)$. By Lemma 3, the F-superdifferential $D^+E_zW_b(g_r^a(a,z),z')$ is nonempty, for all $a>\underline{a}$. Hence, $E_zW_b(\cdot,z)$ is differentiable at $g_r^a(a,z)$, $D^-E_zW_b(g_r^a(a,z),z')=D^+E_zW_b(g_r^a(a,z),z')$, and these two sets are singletons. By Lemma 3, the unique element of $D^+E_zW_b(g_r^a(a,z),z')$ is $u_c(g_r^c(a,z),\omega g_r^h(a,z))/(\beta R)$, which has to be the unique element of $D^-E_zW_b(g_r^a(a,z),z')$ given in (D.35) and (D.36) above, obtaining in this way the renter's Euler Equation and the expression for the derivative stated in the lemma.

Differentiability of E_zW_b proved above will be used to prove differentiability of E_zW_o and to obtain the owner's Euler equation.

PROPOSITION 7. Let $a > \underline{a}$, $z \in Z$. Then E_zW_o is differentiable at $a' = g_o^a(a, z)$, with $a' \neq a_{\text{part}}(z) - (1 - \tau_b)\overline{p}\hbar$, with derivative

$$[E_z W_o]'(a', z') = u_c(g_o^c(a', z), \hbar)$$

and the Euler equation

$$\beta R(1-\pi) u_c(g_r^c(a',z),\hbar) - u_c(g_o^c(a,z),\hbar) + \beta R\pi \left[E_z W_b \right]' (a' + (1-\tau_s)\overline{p}\hbar, z') = 0.$$

holds.

Proof. From (C.8), the function of a'

$$F(a,a',z) = u\left(wz + a - \delta\overline{p}\hbar - a'/R,\hbar\right) + \beta\left(1-\pi\right)E_zW_o\left(a',z'\right) + \beta\pi E_zW_b\left(a' + (1-\tau_s)\overline{p}\hbar,z'\right)$$

satisfies $0 \in D_{a'}^+ F(a, g_o^a(a, z), z)$. Since $E_z W_b$ is differentiable by Proposition 6, we have by the properties of the differentials¹⁷

$$-\frac{1}{R}u_{c}(g_{o}^{c}(a,z),\hbar) + \beta\pi \left[E_{z}W_{b}\right]'(a' + (1-\tau_{s})\overline{p}\hbar,z') \in -\beta (1-\pi)D^{+}E_{z}W_{o}(a',z'),$$

showing that $D^+E_zW_o$ is nonempty at $a'=g_o^a(a,z)$. This, combined with Lemma 1, and a reasoning similar to the proof of Proposition 6 above, imply that E_zW_o is differentiable at $g_o^a(a,z)$ and that the derivative is given by the unique element in $D^-E_zW_o$, that is $[E_zW_o]'(a',z)=u_c(g_o^c(a',z),\hbar)$. Finally, the equality $D^-E_zW_o(a',z')=D^+E_zW_o(a',z')$, gives the owner's Euler equation.

A more explicit expression of the Euler equation id obtained after replacing $[E_z W_b]'(a' + (1 - \tau_s)\overline{p}\hbar, z')$ by the value obtained in (D.36) above.

We now study concavity. Given an exogenous shock z, concavity of the value functions with respect to the endogenous variable a is proved in intervals where the renter's optimal consumption policy is non decreasing (to be precise, a suitable selection of g_r^c). We first establish concavity of $E_z W_b$.

LEMMA 4. Let $z \in Z$. Let I' be a subinterval of the image of $g_r^a(\cdot, z)$ such that $a_{\text{part}}(z) \notin I'$. Then E_zW_b is concave in I' if and only if $g_r^c(\cdot, z)$ is nondecreasing in the inverse image of I', $(g_r^a)^{-1}(I', z) = \{a > \underline{a} : g_r^a(a, z) \in I'\}$.

Proof. Let $a_i' \in I'$ and let $a_i > \underline{a}$ such that $a_i' = g_r^a(a_i, z)$, for i = 1, 2. Without loss of generality, suppose that $a_1' < a_2'$. By the Mean Value Theorem

$$E_z W_b(a_2', z') - E_z W_b(a_1', z') = [E_z W_b]'(a_2', z')(a_1' - a_2') = \frac{1}{\beta R} u_c(g_r^c(a_2', z), \omega g_r^h(a_2', z))(a_2' - a_1'),$$
(D.37)

where $a_1' < a_2' < a_2'$. If g_r^c is non decreasing with respect to a, then $g_r^c(a_1', z) \le g_r^c(a_2', z)$ and $g_r^h(a_1', z) \le g_r^h(a_2', z)$; since u is concave, u_c is decreasing, thus

$$u_c(g_r^c(a_z', z), \omega g_r^h(a_z', z)) \le u_c(g_r^c(a_1', z), \omega g_r^h(a_1', z))$$

Plugging this inequality into (D.37), we have

$$E_z W_b(a_2', z') - E_z W_b(a_1', z') \le \frac{1}{\beta R} u_c(g_r^c(a_1', z), \omega g_r^h(a_1', z))(a_2' - a_1') = [E_z W_b]'(a_1', z')(a_2' - a_1'),$$

proving that E_zW_b is concave in I'. Obviously, the reasoning above is reversible, that is, if E_zW_b is concave in I', then g_r^c is non decreasing with respect to a.

PROPOSITION 8. Let $z \in Z$. Let I be an interval of A such that $g_r^a(I,z) = \{a' \in A : a' = g_r^a(a,z), a \in A\}$ is an interval and $a_{\text{part}}(z) \notin g_r^a(I,z)$. Then W_r is strictly concave in I if and only if $g_r^c(\cdot,z)$ is non decreasing in I.

¹⁷We are implicitly assuming that there is some asset value $\tilde{a} \in A$ such that $g_o^a(a,z) + (1-\tau_s)\overline{p}\hbar = g_r^a(\tilde{a},z)$. Since g_r^a is an upper semicontinuous and unbounded correspondence, this must hold.

Proof. Let $a_1, a_2 \in I$ and let $\lambda_1, \lambda_2 \in [0, 1]$. Since $\lambda_1 a_1 + \lambda_2 a_2 \in I$ and $g_r^a(I, z)$ is an interval, $\lambda_1 g_r^a(a_1, z) + \lambda_2 g_r^a(a_2, z) \in g_r^a(I, z)$. Hence, $(\lambda_1 a_1 + \lambda_2 a_2, \lambda_1 g_r^a(a_1, z) + \lambda_2 g_r^a(a_2, z))$ belongs to the graph of the buyer's feasible correspondence, since it is convex. Moreover, W_b is concave on $g_r^a(I, z)$ by Lemma 4, from which is follows that W_r is concave. Let, to simplify the notation, $(g_r^i)^{\lambda} = \lambda_1 g_r^i(a_1, z) + \lambda_2 g_r^i(a_2, z)$, for i = c, a, h. Then

$$W_{r}(\lambda_{1}a_{1} + \lambda_{2}a_{2}, z) \leq u((g_{r}^{c})^{\lambda}), \omega(g_{r}^{h})^{\lambda})) + \beta W_{b}((g_{r}^{a})^{\lambda}), z)$$

$$\leq \lambda_{1}u(g_{r}^{a}(a_{1}, z), \omega g_{r}^{h}(a_{1}, z))) + \lambda_{2}u(g_{r}^{a}(a_{2}, z), \omega g_{r}^{h}(a_{2}, z)))$$

$$+ \beta \lambda_{1}W_{b}(g_{r}^{a}(a_{1}), z) + \beta \lambda_{1}W_{b}(g_{r}^{a}(a_{1}), z)$$

$$= \lambda_{1}W_{r}(a_{1}, z) + \lambda_{2}W_{r}(a_{2}, z),$$

where we have used (C.9), that u is concave and that E_zW_b is concave in the image of g_r^a . Hence, W_r is concave in I. Strict concavity of W_r follows from strict concavity of u.

PROPOSITION 9. Let $z \in Z$. Let I be an interval of A such that both $g_o^a(I,z)$ and $g_r^a(I,z)$ are intervals, $a_{\text{part}}(z) \notin g_r^a(I,z)$ and $\{(1-\tau_s)\overline{p}\hbar\} + g_o^a(I,z) \subseteq g_r^a(I,z)$. Then W_o is strictly concave on I if and only if $g_r^c(\cdot,z)$ is non decreasing in I.

Proof. We use the fact that the restriction of the operator T_o to the set \mathcal{F} defined in (C.20) is a contraction. This restricted operator is defined in the obvious way. Suppose that $g_r^c(\cdot, z)$ is non decreasing in I. First, fix the buyer's value function W_b which, given the hypotheses of the proposition and Lemma 4, is concave on $g_r^a(I, z)$. The restricted operator is then

$$T_o^b(f_o)(a,z) = \max_{c,a'} \left\{ U^b(c,\hbar,z) + \beta(1-\pi)E_z f_o(a',z) \right\},$$
 (D.38)

where $U^b(c, a', z) = u(c, \hbar) + \beta(1 - \alpha)E_zW_b(a' + (1 - \tau_b)\overline{p}\hbar, z)$ is strictly concave with respect to (c, a'). Hence, if $f_o \in F$ is concave in a, then $T_o^b f_o$ is concave in a and hence the limit of the iterating sequence $(T_o^b)^n$, W_o , is concave in a. Once this is proved, the dynamic programming equation (D.38) implies that W_o is in fact strictly concave, since U^b is strictly concave.

COROLLARY 2. Let $z \in Z$. Suppose that $I \subseteq (\underline{a}, \infty)$ is an open interval where the assumptions of Propositions 8 and 9 hold and where $g_r^c(\cdot, z)$ is non decreasing. Then the value functions W_r and W_o are differentiable on $I \cap g_r^c(A, z)$.

Proof. The functions W_r and W_o are (strictly) concave on I, and the F-superdifferential of a concave function is nonempty. Since the F-subdifferential of W_r and W_o are nonempty at g_r^c by Lemma 1, the result follows from the properties of the differentials.

E Proofs of Propositions 1, and 3 to 5

The characterization results in Section 3.4.3 of the main text follow from the properties of the value functions established in Sections C and D. Buyers solve problem (C.15), or, equivalently, the problem described right after Lemma 1. Under the conditions of Theorem 1, an optimal solution to this problem exists, by the Theorem of the Maximum. Since the price function \hat{p} in (C.13) is strictly increasing and strictly convex, the concavity result in

Propositions 8 and 9 imply that, conditional on participating in the frictional market, the optimal solution is unique under the assumptions in Proposition 1.

Proof of Proposition 1. Consider the buyer's problem (C.15) formulated in terms of the decision variable m_b and the price function $\widehat{p}(m_b)$. By the properties of \widehat{p} and the monotonicity and concavity of W_o , the function $m_b \mapsto W_o(a - (1 + \tau_b)\widehat{p}(m_b)\hbar, z)$ is differentiable, decreasing and strictly concave. Let us denote this function by \widehat{W}_o . Note that the function $m_b \mapsto m_b \widehat{W}_o'(m_b)$ is decreasing, since $0 < m_b^1 < m_b^2$ implies $m_b^2 \widehat{W}_o'(m_b^2) < m_b^1 \widehat{W}_o'(m_b^2)$ and $m_b^1 W_o'(m_b^2) < m_b^1 W_o'(m_b^1)$, thus

$$m_b^2 \widehat{W}_o'(m_b^2) < m_b^1 \widehat{W}_o'(m_b^2) < m_b^1 W_o'(m_b^1).$$

If follows that $(m_b\widehat{W}_o(m_b))' = \widehat{W}_o(m_b) + m_b\widehat{W}_o'(m_b)$ is decreasing, thus $m_b\widehat{W}_o(m_b)$ is strictly concave. In consequence, the optimal m_b , and hence the optimal g_b^θ , is unique, for each z. Hence, by the Theorem of the Maximum, the policy function is continuous.

Proposition 3 follows from the properties of W_o in Theorem 1, and Propositions 7 and 9.

Proof of Proposition 3. Since W_o is differentiable (Proposition 7), the optimal choice of a buyer with state (a, z) who participates in the frictional market satisfies the first-order condition:

$$W_{o}(a - (1 + \tau_{b})\hbar \hat{p}(m_{b}), z) - W_{r}(a, z) - m_{b}(1 + \tau_{b})\hbar \hat{p}'(m_{b})W'_{o}(a - (1 + \tau_{b})\hbar \hat{p}(m_{b}), z)$$

$$= \hat{\lambda}(a, z)(1 + \tau_{b})\hbar \hat{p}'(m_{b}), \tag{E.39}$$

where $\widehat{\lambda}(a,z)$ is the Lagrange multiplier of the borrowing constraint in (C.14). If $\widehat{\lambda}(a,z) = 0$, (E.39) can be written as:

$$\left(\frac{1}{1+\tau_b}\right) \left(\frac{W_o\left(a-(1+\tau_b)\hbar p,z\right)-W_r\left(a,z\right)}{m_b\hbar W_o'\left(a-(1+\tau_b)\hbar p,z\right)}\right) = \hat{p}'(m_b).$$
(E.40)

The term in the left-hand side of (E.40) is the buyer's marginal rate of substitution of p for m_b . Buyers prefer high values of m_b and low values of p. Also, W_o is increasing and concave, given z (by Theorem 1 and Proposition 9). Hence, (E.40) has a unique solution (in line with Proposition 1), as the buyer's marginal rate of substitution falls as m_b and p increase along an indifference curve. In addition, if $(W_o (a - (1 + \tau_b)\hbar p, z) - W_r (a, z))$ is non-decreasing in a for each z and each $p \geq \bar{p}$, the fact that W_o is strictly concave in a implies that the buyer's marginal rate of substitution increases with a. Hence, so does the optimal choice of m_b . More generally, this result holds if the second term in the left-hand side of (E.40) increases with a for each z and each $p \geq \bar{p}$.

When the borrowing constraint binds for some buyers and is slack for other buyers with identical productivity z, the existence of a threshold $a_c(z)$ below which the constraint binds follows directly from the following result, which uses the differentiability of W_o and W_r and the strict monotonicity of W_r .

LEMMA 5. For a given $z \in Z$, if a < a' and $\widehat{\lambda}(a,z)$, $\widehat{\lambda}(a',z) > 0$ then $\widehat{\lambda}(a',z) < \widehat{\lambda}(a,z)$.

Proof. If $\widehat{\lambda}(a,z) > 0$, the buyer pays price $\frac{a/\hbar + (1-\zeta)\overline{p}}{(1+\tau_b)}$ and is left with $-(1-\zeta)\overline{p}\hbar$ assets. Thus (E.39) implies

$$\widehat{\lambda}(a,z) = \frac{W_o\left(-(1-\zeta)\overline{p}\hbar,z\right) - W_r(a,z)}{(1+\tau_b)\hbar\widehat{p}'(m_b)} - m_bW_o'\left(-(1-\zeta)\overline{p}\hbar,z\right)
= \frac{W_o\left(-(1-\zeta)\overline{p}\hbar,z\right) - W_r(a,z)}{(1+\tau_b)\hbar\widehat{p}'(m_b)} - m_bu_c\left(g_o^c\left(-(1-\zeta)\overline{p}\hbar,z\right),\hbar\right),$$
(E.41)

where the last equality follows from the Envelope Theorem. On the other hand, since $\widehat{p}(m_b)$ is given by (C.13), m_b satisfies

$$\frac{(1-1/R+\delta)\overline{p}}{\widehat{m}_s(m_b)} + (1/R-\delta)\overline{p} = \frac{a/\hbar + (1-\zeta)\overline{p}}{(1+\tau_b)}.$$
 (E.42)

As a increases to a', m_b increases, since $\widehat{m_s}$ is strictly decreasing. So does $\widehat{p}'(m_b)$, since \widehat{p} is strictly increasing and strictly convex. Since W_r is strictly increasing by Theorem 1, (E.41) then implies $\widehat{\lambda}(a',z) < \widehat{\lambda}(a,z)$.

Proposition 5 follows from the continuity and differentiability of W_b and W_r , and Proposition 1. The proof is based on the original problem in (4), where buyers choose θ .

Proof of Proposition 5. Let $\tilde{W}_b(a,z)$ denote the value of problem (18), and let $\tilde{g}_b^{\theta}(a,z)$ be the associated policy function. Then

$$W_b(a, z) = \max{\{\tilde{W}_b(a, z), W_r(a, z)\}},$$
 (E.43)

and $g_b^{\theta}(a,z) = \tilde{g}_b^{\theta}(a,z)$ if $W_b(a,z) = \tilde{W}_b(a,z) > W_r(a,z)$. Fix an arbitrary $z \in Z$. Since θ_0 is the only feasible choice for a potential buyer when $a \leq a_{min} = (\tau_b + \zeta) \, \overline{p} \, \hbar$, on this range $W_b(a) = W_r(a)$. Suppose $a > a_{min}$, so the constraint set of problem (18) is nonempty. Applying the Envelope theorem to the Lagrangian of this problem yields

$$\tilde{W}_{b}'(a,z) - W_{r}'(a,z) = m_{b} \left(\tilde{g}_{b}^{\theta}(a,z) \right) \left(W_{o}' \left(a - (1 + \tau_{b}) \hbar p(\tilde{g}_{b}^{\theta}(a,z)) \right) - W_{r}'(a,z) \right) + \lambda(a,z). \tag{E.44}$$

The right-hand side of (E.44) is strictly positive because $m_b(\theta) > 0$ for all $\theta \in \mathbf{R}_+$, the term in brackets is strictly positive by assumption, and $\lambda(a,z) \geq 0$. Thus $\tilde{W}_b(a,z) - W_r(a,z)$ is strictly increasing in a for $a > a_{min}$. By assumption, $W_b(a,z) = \tilde{W}_b(a,z) > W_r(a,z)$ for some a. Since \tilde{W}_b and W_r are continuous, there then exists $a_{part}(z)$ such that $\tilde{W}_b(a,z) > W_r(a,z)$ for all $a > a_{part}(z)$ and $\tilde{W}_b(a_{part}(z),z) = W_r(a_{part}(z),z)$. Given that $p(g_b^\theta(a)) > \overline{p}$ for $a > a_{part}(z)$, $p(\theta)$ is continuous, and so is $g_b^\theta(a)$ on this range (by Proposition 18), it follows that $p(\lim_{a \to a_{part}(z) + g_b^\theta(a_{part}(z))) > \overline{p}$. Hence, $a_{part}(z) > a_{min}$ and, by continuity, $p(g_b^\theta(a)) > \overline{p}$ for any $a < a_{part}(z)$ sufficiently close to a_{part} . Since $\tilde{W}_b(a,z) - W_r(a,z)$ is strictly increasing on this range, $W_r(a,z) > \tilde{W}_b(a,z)$ and so $g_b^\theta(a,z) = \{\theta_0\}$ for any $a < a_{part}(z)$.

F Computation

In order to compute a stationary equilibrium, it is best to rewrite the problems of buyers and intermediaries as follows. Instead of choosing m_b taking $\hat{p}(m_b)$ as given, they choose p taking as given the inverse of the function $\hat{p}(m_b)$, which we denote by $m_b(p)$. For this, it is crucial that $m_b(\theta)$ is a function rather than a correspondence. In particular, we cannot use the standard "truncated" Cobb-Douglas matching function.

F.1 The matching function and the equilibrium price schedule

Given the Walrasian price \overline{p} , equation (C.13) determines m_s as a function of p:

$$m_s(p) = \frac{(1 - 1/R + \delta)\overline{p}}{p - (1/R - \delta)\overline{p}}.$$
 (F.45)

This function is strictly decreasing and strictly convex with $m_s(\bar{p}) = 1$ and $\lim_{p\to\infty} m_s(p) = 0$, and does not depend on the choice of the matching technology. We take $m_s(\theta) = (1 + \theta^{-\gamma})^{\frac{-1}{\gamma}}$ with $\gamma > 0$, and $m_b(\theta) = m_s(\theta)/\theta$. Thus $\hat{m}_s(m_b) = (1 - m_b^{\gamma})^{1/\gamma}$, and we can write

$$m_b(p) = (1 - m_s(p)^{\gamma})^{1/\gamma},$$
 (F.46)

$$\theta(p) = \frac{m_s(p)}{\left(1 - m_s(p)^{\gamma}\right)^{1/\gamma}}.$$
 (F.47)

Here, $\theta(p)$ is the inverse of $p(\theta)$, so it is strictly decreasing and strictly convex with $\lim_{p\to\infty}\theta(p)=0$ and $\lim_{p\to\overline{p}}\theta(p)=\infty$. Also, $m_b(p)$ is strictly increasing with $m_b(\overline{p})=0$ and $\lim_{p\to\infty}m_b(p)=1$. As shown in Appendix C, $m_b(p)$ is strictly concave provided $-\widehat{m}_s'(m_b)/\widehat{m}_s(m_b)$ is non decreasing. This last assumption can be further relaxed. For instance, for the value of γ used in our calibration to match the value of median time to buy (TTB) in the data (and, in fact, for any $\gamma<1$), the assumption only holds for values of m_b above some threshold. Yet we only require that it holds for the range of values of m_b which correspond to the submarkets that are active in equilibrium (since eliminating inactive submarkets does not change the problem of a potential buyer). One can easily verify that it suffices to check that the slope of $-\widehat{m}_s'(m_b)/\widehat{m}_s(m_b)$ is positive for the lowest value of m_b observed in equilibrium (which corresponds to the optimal choice of a marginal buyer). If so, $m_b(p)$ is strictly concave on the range of prices at which agents trade in equilibrium, and the results in Propositions 1, and 3 to 5 again hold.

F.2 The household's problem

Here we describe in detail the algorithm to solve the household's problem.

F.2.1 The optimal choice of buyers

In order to extend the method in Fella (2014) to our framework, we proceed in two steps. The problem of a buyer with state (a, z), where $a > a_{part}(z)$, can be written as

$$W_{b}(a,z) = \max_{p} \{W_{r}(a,z) + m_{b}(p) [W_{o}(a - (1 + \tau_{b}) p \hbar) - W_{r}(a,z)] \}$$

s. t.
$$\bar{p} \hbar \leq p \hbar \leq \frac{a + (1 - \zeta) \bar{p} \hbar}{(1 + \tau_{b})},$$
 (F.48)

with associated policy function $g^p(a,z)$. Since $m_b(\overline{p}) = 0$, the constraint $p \geq \overline{p}$ does not bind. The buyer's gains from trading at price $p > \overline{p}$ are $S(a,z,p) = W_o(a - (1+\tau)p\hbar,z) - W_r(a,z)$. By Theorem 1, S(a,z,p) is strictly decreasing in p. If $S(a,z,\overline{p}) \leq 0$ then S(a,z,p) < 0 for all $p > \overline{p}$, and non-participation is optimal in this case. Suppose that $S(a,z,\overline{p}) > 0$, so the gains from participation are positive. It is direct to check from the first-order condition of problem (F.48) that the Lagrange multiplier of the borrowing constraint is given by $\lambda(a,z) = m'_b(p)[S(a,z,p) - \tilde{S}(a,z,p)]$, where

$$\tilde{S}(a, z, p) = \frac{m_b(p)}{m_b'(p)} u_c (g_o^c (a - (1 + \tau_b) p \hbar, z), \hbar) (1 + \tau_b).$$

Hence, at an optimal solution, $S(a, z, p) \geq \tilde{S}(a, z, p)$, with equality if the constraint does not bind. By the Envelope Theorem,

$$W'_{o}(a - (1 + \tau) p \hbar, z) = u_{c}(g_{o}^{c}(a - (1 + \tau_{b}) p \hbar, z), \hbar), \text{ so}$$
$$\tilde{S}(a, z, p) = \frac{m_{b}(p)}{m'_{b}(p)}(1 + \tau_{b})W'_{o}(a - (1 + \tau) p \hbar, z).$$

If $g_o^c(a,z)$ is non-decreasing then W_o is concave, since u is strictly concave. Since m_b is strictly increasing and strictly concave, this implies that $\tilde{S}(a,z,p)$ is strictly increasing in p and non-increasing in a. Also, $\tilde{S}(a,z,\overline{p})=0$ regardless of the value of a, since $m_b(\overline{p})/m_b'(\overline{p})=0$. There is then a unique value p_T which solves $S(a,z,p_T)=\tilde{S}(a,z,p_T)$ (in line with Proposition 1), and $S(a,z,p_T)>0$. There are then two cases: (i) if $p_T \hbar \leq (a+(1-\zeta)\overline{p}\hbar)/(1+\tau_b)$ then $g_p(a,z)=p_T$, and (ii) otherwise, $g^p(a,z)\hbar=(a+(1-\zeta)\overline{p})/(1+\tau_b)$.

We use the following algorithm to find $g^p(a,z)$. Given the value functions W_o , W_r and the policy function g_o^c :

- 1. Check that $S(a, z, \overline{p}) > 0$, so the agent's gains from participation are positive. (Otherwise, $g^{\theta}(a, z) = \theta_0$).
- 2. Find the maximum price the agent is willing to pay. This is equal to $p_r = \tilde{p}$ where $S(a, z, \tilde{p}) = 0$ if $\tilde{p} \hbar \leq (a + (1 \zeta) \bar{p} \hbar) / (1 + \tau_b)$. Otherwise, this maximum price satisfies $p_r \hbar = (a + (1 \zeta) \bar{p} \hbar) / (1 + \tau_b)$.
- 3. If $\tilde{S}(a, z, p_r) > S(a, z, p_r)$ use any solver to find a price $p \in (\overline{p}, p_r)$ for which $\tilde{S}(a, z, p) = S(a, z, p)$.
- 4. If $\tilde{S}(a, z, p_r) < S(a, z, p_r)$, set $p = p_r$.

If S(a, z, p) is increasing in a, as in our quantitative model, the above arguments imply that both p_r and $g^p(a, z)$ increase with a (in line with Proposition 3). Agents with low assets are constrained and choose $p \hbar = (a + (1 - \zeta) \bar{p} \hbar) / (1 + \tau_b)$. Wealthier agents are unconstrained.

F.2.2 The choice of financial assets

Let us focus on the household's problem after the frictional market has closed. We focus on renters (who either did not participate in the frictional market or they did not find a trading partner). Her choice of housing is intratemporal and always satisfies

$$g_r^h(a,z) = \min\left\{ \left(\frac{\phi \,\omega^{1-\sigma}}{r_h}\right)^{\frac{1}{\sigma}} g_r^c(a,z), \hbar \right\}. \tag{F.49}$$

To simplify the exposition let us assume that h denotes the services of rented housing. The expression for the Euler equation of the problem depends on whether the agent can participate in the frictional market in the next frictional. Thus, there are two cases. If $g_r^a(a,z) + (1-\zeta) \bar{p} \hbar < (1+\tau_b) \bar{p} \hbar$, the Euler equation is:

$$-u_c(g_r^c(a,z),h) + R \beta E_z u_c(g_r^c(a',z'),h) \le 0,$$
 (F.50)

with equality if $a' = g_r^a(a, z) > 0$. If $g_r^a(a, z) \ge (\zeta + \tau_b) \overline{p} \, \hbar$, the Euler equation becomes

$$-u_{c}\left(g_{r}^{c}(a,z),h\right) + R\beta E_{z} m_{b}\left(g^{p}(a',z')\right) u_{c}\left(g_{o}^{c}\left(a' - (1 + \tau_{b})g^{p}(a',z')\hbar,z\right),\hbar\right) + R\beta E_{z}\left(1 - m_{b}\left(g^{p}(a',z')\right)\right) u_{c}\left(g_{r}^{c}\left(a',z'\right),h\right) + R\beta E_{z} \frac{m_{b}'\left(g^{p}(a',z')\right)}{1 + \tau_{b}} \left[S\left(a',z,g^{p}(a',z')\right) - \tilde{S}\left(a',z',g^{p}(a')\right)\right] \leq 0, \quad (\text{F.51})$$

with equality if $a' = g_r^a(a, z) > 0$. The problem solved by owners is similar, except for the fact that they can borrow up to $(1-\zeta)\bar{p}\hbar$. We build on Fella (2014) and solve for the optimal consumption rule using a modified version of his generalized endogenous grid method.

F.2.3 Solving the household's problem

The algorithm is as follows:

- 1. Choose an initial guess for $(W_o^j, W_o^r, g_o^{c,j}, g_r^{c,j})$. For the owner's value function, we use the value function of an owner that is never hit by any shock. For the renter, we use that of a renter who never participates in the frictional market. The consumption policy function of the renter will have a discontinuity point at $a_{part}(z)$ (in the next iteration). We choose $a_{part}^j(z) = (\zeta + \tau_b)\overline{p}$ as the first guess for this point.
- 2. Solve the frictional problem as outlined in Section F.2.1 to find $g^p(a,z)$ and $W_b(a,z)$.
- 3. For a given grid for the next period's assets, a', we use the Euler equation to find consumption today. We know that, if $a' < a_{part}^{j}(z)$, the Euler equation is (F.50); otherwise it is (F.51). We need to interpolate to obtain the consumption policy function as a function of the grid of assets today. We also need to be aware of the discontinuity

at $a_{part}^{j}(z)$. This is key to use interpolation to find the policy function of consumption (as a function of assets today). To find the maximum in the region of assets that correspond to participation and non-participation, respectively, we conduct a Value Function Iteration step. There is a cutoff point below which the renter will not participate in the frictional market in the next period. Save the node as $a_{part}^{j+1}(z)$. Save W_o^{j+1} , W_r^{j+1} , $g_o^{c,j+1}$, $g_c^{c,j+1}$. Notice that $a_{part}^{j+1}(z)$ may depend on the earnings state, z.

4. Go to step 2. Iterate until convergence.

A grid of 400 points in financial assets gives very high accuracy and is very fast.

F.3 The stationary distribution

As explained in Section 4, we cannot use Monte Carlo simulations because of the curse of dimensionality. We thus solve for the stationary distribution as in Huggett (1993) and as explained in Ríos-Rull (1997). We use a much finer grid than the one used to solve the household's problem (750 points in our case) and guess the distribution of owners and renters at the end of a period. Then we use the policy functions for financial assets to integrate numerically and find the distribution of buyers in the frictional as shown in equations (9) and (B.4)–(B.5).

F.4 The outer fixed point problem and the algorithm to find the stationary equilibrium

- 1. Choose an initial guess for the Walrasian price \overline{p} and obtain the price function in (F.46). This guess pins down the rental price, $r_h = \kappa/\hbar + (1 1/R + \delta)\overline{p}$.
- 2. Find the households' value and policy functions and the participation threshold $a_{part}(z)$ using the process described in Section F.2.
- 3. Use the policy functions to find the stationary distributions using (9) and (B.4)–(B.5).
- 4. For each (a, z) in the support of ψ_b , use $g^p(a, z)$ to calculate the probabilities of buying and selling in the submarkets where the buyers who participate search, $m_b(g^\theta(a, z))$ and $m_s(g^\theta(a, z))$.
- 5. Use (13) and (14) to find the amount of vacancies overnight, V.
- 6. Obtain H_o , H_r and use the market clearing condition in the frictionless Walrasian market. Given the price find the amount built today, I_h . If I_h is greater than $\delta (H_o + H_r + V)$, update \overline{p} downwards. Likewise, if $I_h < \delta (H_o + H_r + V)$, rise \overline{p} . Go back to step 1.

Affiliations

¹ICAE (Complutense Institute of Economic Analysis), Universidad Complutense de

Madrid, 28223 - Pozuelo de Alarcón (Madrid), Spain

 $^2\mathrm{Departamento}$ de Economía, Universidad Carlos III de Madrid, 28903 - Getafe (Madrid),

Spain

References

- Acemoglu, D. and Shimer, R. (1999). 'Efficient unemployment insurance', *Journal of Political Economy*, vol. 107(5), pp. 893–928.
- Anenberg, E. and Bayer, P. (2020). 'Endogenous sources of volatility in housing markets: The joint buyer–seller problem', *International Economic Review*, vol. 61(3), pp. 1195–1228.
- Bardi, M. and Capuzzo-Dolcetta, I. (1997). Optimal Control and Viscosity Solutions of Hamilton-Jacobi-Bellman Equations, Birkhauser, Boston.
- Baryla, E.A., Zumpano, L.V. and Elder, H.W. (1999). 'Buyer search intensity and the role of the residential real estate broker', *The Journal of Real Estate Finance and Economics*, vol. 18(3), pp. 351–368.
- Baryla, E.A., Zumpano, L.V. and Elder, H.W. (2000). 'An investigation of buyer search in the residential real estate market under different market conditions', *Journal of Real Estate Research*, vol. 20(1), pp. 75–91.
- Baum-Snow, N. and Han, L. (2019). 'The microgeography of housing supply', University of Toronto.
- Ben-Shahar, D. and Golan, R. (2022). 'Price dispersion and time-on-market in the housing market', *Journal of Housing Economics*, vol. 58, p. 101875.
- Board of Governors of the Federal Reserve System (2019). 'Survey of Consumer Finances',

 Https://www.federalreserve.gov/econres/scfindex.htm.
- Broer, T., Kohlhas, A., Mitman, K. and Schlafmann, K. (2021). 'Information and wealth heterogeneity in the macroeconomy', C.E.P.R. Discussion Papers.

- Budria, S., Díaz-Giménez, J., Quadrini, V. and Ríos-Rull, J.V. (2002). 'New facts on the distribution of earnings, income and wealth in the U.S.', Federal Reserve Bank of Minneapolis Quarterly Review, vol. 21, pp. 2–35.
- Chaumont, G. and Shi, S. (2022). 'Wealth on-the-job search and inequality', *Journal of Monetary Economics*, vol. 128, pp. 51–71.
- Clausen, A. and Strub, C. (2020). 'Reverse calculus and nested optimization', Journal of Economic Theory, vol. 187, p. 105019.
- de Wit, E.R. and van der Klaauw, B. (2013). 'Asymmetric information and list-price reductions in the housing market', *Regional Science and Urban Economics*, vol. 43(3), pp. 507–520.
- Dechert, W.D. and Nishimura, K. (1983). 'A complete characterization of optimal growth paths in an aggregated model with a non-concave production function', *Journal of Economic Theory*, vol. 31(2), pp. 332–354.
- Díaz, A. and Jerez, B. (2013). 'House prices, sales, and time on the market: A search-theoretic framework', *International Economic Review*, vol. 54, pp. 837–872.
- Díaz, A. and Luengo-Prado, M.J. (2008). 'On the user cost and homeownership', Review of Economic Dynamics, vol. 11(3), pp. 584–613.
- Díaz, A. and Luengo-Prado, M.J. (2010). 'The wealth distribution with durable goods', International Economic Review, vol. 51(1), pp. 143–170.
- Eeckhout, J. and Sepahsalari, A. (2023). 'The effect of wealth on worker productivity', *The Review of Economic Studies*, forthcoming.

Eerola, E. and Maattanen, N. (2018). 'Borrowing constraints and housing market liquidity',

Review of Economic Dynamics, vol. 27, pp. 184–204.

- Favilukis, J., Ludvigson, S.C. and Nieuwerburgh, S.V. (2017). 'The macroeconomic effects of housing wealth, housing finance, and limited risk sharing in general equilibrium', *Journal of Political Economy*, vol. 125(1), pp. 140–223.
- Fella, G. (2014). 'A generalized endogenous grid method for non-smooth and non-concave problems', *Review of Economic Dynamics*, vol. 17(2), pp. 329–344.
- Foote, C.L., Loewenstein, L. and Willen, P.S. (2020). 'Cross-sectional patterns of mortgage debt during the housing boom: Evidence and implications', *The Review of Economic Studies*, vol. 88(1), pp. 229–259.
- Garriga, C. and Hedlund, A. (2020). 'Mortgage debt, consumption, and illiquid housing markets in the great recession', *American Economic Review*, vol. 110(6), pp. 1603–1634.
- Greenwald, D.L. and Guren, A. (2021). 'Do credit conditions move house prices?', National Bureau of Economic Research, Inc.
- Guren, A.M. (2018). 'House price momentum and strategic complementarity', *Journal of Political Economy*, vol. 126(3), pp. 1172–1218.
- Han, L., Lutz, C., Sand, B., Stacey, D. and Nieuwerburgh, S.V. (2021). 'The effects of a targeted financial constraint on the housing market [Lending implications of U.S. bank stress tests: Costs or benefits?]', Review of Financial Studies, vol. 34(8), pp. 3742–3788.
- Head, A., Lloyd-Ellis, H. and Sun, H. (2014). 'Search, Liquidity, and the Dynamics of House Prices and Construction', *American Economic Review*, vol. 104(4), pp. 1172–1210.

- Head, A., Sun, H. and Zhou, C. (2023). 'Indebted sellers, liquidity and mortgage standards', European Economic Review, vol. 151(C), p. 104321.
- Hedlund, A. (2016a). 'Illiquidity and its discontents: Trading delays and foreclosures in the housing market', *Journal of Monetary Economics*, vol. 83, pp. 1–13.
- Hedlund, A.A. (2016b). 'The cyclical dynamics of illiquid housing, debt, and foreclosures', Quantitative Economics, vol. 7(1), pp. 289–328.
- Hosios, A.J. (1990). 'On the efficiency of matching and related models of search and unemployment', *Review of Economic Studies*, vol. 57(2), pp. 279–298.
- Huggett, M. (1993). 'The risk-free rate in heterogeneous-agent incomplete-insurance economies', *Journal of Economic Dynamics and Control*, vol. 17(5-6), pp. 953–969.
- Jerez, B. (2014). 'Competitive equilibrium with search frictions: A general equilibrium approach', *Journal of Economic Theory*, vol. 153(C), pp. 252–286.
- Kaplan, G., Mitman, K. and Violante, G.L. (2020). 'The housing boom and bust: Model meets evidence', *Journal of Political Economy*, vol. 128(9), pp. 3285–3345.
- Karahan, F. and Rhee, S. (2019). 'Geographic reallocation and unemployment during the Great Recession: The role of the housing bust', *Journal of Economic Dynamics and Control*, vol. 100(C), pp. 47–69.
- Kiyotaki, N. and Moore, J. (1997). 'Credit cycles', Journal of Political Economy, vol. 105(2), pp. 211–248.
- Kotova, N. and Zhang, A.L. (2020). 'Liquidity in residential real estate markets', Working paper, Chicago Business School.

Lisi, G. and Iacobini, M. (2013). 'Real estate appraisals, hedonic models and the measurement of house price dispersion', *Journal of Economics and Econometrics*, vol. 56(1), pp. 61–73.

- Menzio, G. and Shi, S. (2010). 'Block recursive equilibria for stochastic models of search on the job', *Journal of Economic Theory*, vol. 145(4), pp. 1453–1494.
- Menzio, G. and Shi, S. (2011). 'Efficient search on the job and the business cycle', *Journal of Political Economy*, vol. 119(3), pp. 468–510.
- Menzio, G., Shi, S. and Sun, H. (2013). 'A monetary theory with non-degenerate distributions', *Journal of Economic Theory*, vol. 148(6), pp. 2266–2312.
- Merlo, A. and Ortalo-Magné, F. (2004). 'Bargaining over residential real estate: evidence from england', *Journal of Urban Economics*, vol. 56(2), pp. 192–216.
- Milgrom, P. and Segal, I. (2002). 'Envelope theorems for arbitrary choice sets', *Econometrica*, vol. 70(2), pp. 583–601.
- Moen, E.R. (1997). 'Competitive search equilibrium', *Journal of Political Economy*, vol. 105(2), pp. 385–411.
- Moen, E.R., Nenov, P.T. and Sniekers, F. (2019). 'Buying first or selling first in housing markets', *Journal of the European Economic Association*, vol. 19(1), pp. 38–81.
- Ngai, L.R. and Sheedy, K. (2020). 'The decision to move house and aggregate housing-market dynamics', *Journal of the European Economic Association*, vol. 18(5), pp. 2487–2531.
- Ngai, L.R. and Tenreyro, S. (2014). 'Hot and cold seasons in the housing market', *American Economic Review*, vol. 104(12), pp. 3991–4026.

- Ortalo-Magné, F. and Rady, S. (2006). 'Housing market dynamics: On the contribution of income shocks and credit constraints', *Review of Economic Studies*, vol. 73(2), pp. 459–485.
- Piazzesi, M., Schneider, M. and Stroebel, J. (2020). 'Segmented housing search', American Economic Review, vol. 110(3), pp. 720–759.
- Qiu, L. and Tu, Y. (2018). 'Homebuyers' heterogeneity and housing prices', Available at SSRN 3187233.
- Rincón-Zapatero, J.P. (2020). 'Differentiability of the value function and euler equation in non-concave discrete-time stochastic dynamic programming', *Economic Theory Bulletin*, vol. 8(1), pp. 79–88.
- Rincón-Zapatero, J.P. and Rodríguez-Palmero, C. (2003). 'Existence and Uniqueness of Solutions to the Bellman Equation in the Unbounded Case', *Econometrica*, vol. 71(5), pp. 1519–1555.
- Ríos-Rull, J.V. (1997). 'Computation of equilibria in heterogeneous agent economies',

 Research Department Staff Report, Federal Reserve Bank of Minneapolis.
- Saiz, A. (2010). 'The geographic determinants of housing supply', The Quarterly Journal of Economics, vol. 125(3), pp. 1253–1296.
- Shi, S. (2009). 'Directed search for equilibrium wage-tenure contracts', *Econometrica*, vol. 77(2), pp. 561–584.
- Sommer, K. and Sullivan, P. (2018). 'Implications of US tax policy for house prices, rents, and homeownership', *American Economic Review*, vol. 108(2), pp. 241–274.

Sommer, K., Sullivan, P. and Verbrugge, R. (2013). 'The equilibrium effect of fundamentals on house prices and rents', *Journal of Monetary Economics*, vol. 60(7), pp. 854–870.

- Storesletten, K., Telmer, C. and Yaron, A. (2004). 'Consumption and risk sharing over the life cycle', *Journal of Monetary Economics*, vol. 51, pp. 609–633.
- Wright, R., Kircher, P., Julien, B. and Guerrieri, V. (2021). 'Directed search and competitive search equilibrium: A guided tour', *Journal of Economic Literature*, vol. 59(1), pp. 90–148.